

Vision: To be the Healthiest State in the Nation

October 28, 2019

2019 COMMUNITY HEALTH IMPROVEMENT PLAN

Period covered: July 1, 2019 - Sepetmber 30, 2019

The Health Care Access Committee reviewed and approved the Community Health Improvement Plan at its October 28, 2019 meeting and will provide oversight for its implementation. The Community Health Improvement Plan was made available for public review and comment on the DOH-Broward website. The finalized priority areas were categorized into four priority areas with identified sub-challenges in each.

- 1. Access to Health Care
 - a. Lack of insurance and enrollment
- 2. Infectious Disease
 - a. HIV/AIDS
 - b. Congenital Syphilis
 - c. Infectious Syphilis
- 3. Maternal and Child Health
 - a. Cervical Cancer Screening
 - b. Vaccination Coverage Levels for Children in Kindergarten
 - c. Vaccination Coverage Levels for 2 year old children
- 4. Enhance Preventive Care Activities
 - a. Obesity
 - b. Fruit and Vegetable Consumption

The Health Care Access Committee further agreed to review implementation of the Community Health Improvement Plan (CHIP) progress on a quarterly basis. The process to update and maintain the CHIP for the January 1, 2018 – December 31, 2018 period is as follows:

- 1. The responsible parties identified for each action step in the CHIP will update the CHIP action plan on a quarterly basis.
- 2. CHIP updates will be submitted to DOH-Broward staff and presented to the Health Care Access Committee utilizing the following schedule:
 - a. April (January 1 March 31),
 - b. July (April 1 June 30),
 - c. October (July 1 September 30), and
 - d. January (October 1 December 31).
- 3. Internal and external subject matter experts will review action steps and target dates and recommend revisions annually in January.
- 4. The revised action plan will be presented to the Health Care Access Committee annually in March.



Strategic Issue Area: Health Care Access										
Goal: Increase access to health care										
Strategy: Promote the Florida Kid care Program										
Objective 1.1: Increase the percentage of children ages 0-18 years with	Objective 1.1: Increase the percentage of children ages 0-18 years with health insurance to 95% by December 2020									
Indicators	Baseline	Direction of Change	Unit of Measurement	Actual Annual Measure	Annual Target	3yr/5yr Plan Target	Data Source	Measure Notes		
Percent of children age 0-18 with Health Insurance	92.9% C/Y '15	Increase	% of	90.7 % (2017)	93.3%	95%	American Community Survey			

Activity 1.1.1											
Description	Person Responsible	Anticipated Completion Date	Status						Activity Progress Notes		
outreach and application assistance to communities with children who	KidCare Program Manager	December, 2020	On Schedule								
Actions											
Description		Action Status	Deliverables/Outputs of Act	tion Ja	Q1 In- Iar	Q2 Apr-Jun	Q3	Q4 Oct- Dec	Key Partners/Contractors/Consultant	Actual Start Date	Finish/End Date
1.1.1.1 Perform a minimum of 45 public education/training sessions per	year.	On Schedule	# of trainings conducted	15	1		19		KidCare	January 1, 2019	December 31, 2019
1.1.1.2 Distribute information on KidCare to 4000 Broward County famil	ies.	Complete	# of families supplied with colla materials on KidCare	ateral 5,14	18 4	4,677	17,457	27,282	KidCare	January 1, 2019	December 31, 2019
1.1.1.3 Distribute KidCare marketing materials to 250 family serving ager	ncies.	Complete	# of family services agencies re	eached 457	1	137	80	674	KidCare	January 1, 2019	December 31, 2019
1.1.1.4 Chair and organize a minimum of six advisory committee meeting	gs.	Complete	# meetings conducted	3	2	2	2	7	KidCare; Advisory Council members.	January 1, 2019	December 31, 2019
1.1.1.5 Provide on-site Florida Kid care outreach activities at 45 events.		Complete	# of events hosted/attended b KidCare staff	y the 17	1	12	36	65	KidCare	January 1, 2019	December 31, 2019
1.1.1.6 Distribute information on KidCare to 250 Broward County Public	Schools.	Complete	# of schools reached	101	1	105	110	316	KidCare	January 1, 2019	December 31, 2019
1.1.1.7 Promote the KidCare program through 4 media contacts.		Complete	# of media contacts	4	2	2	6	12	KidCare, Media partners	January 1, 2019	December 31, 2019
1.1.1.8 Submit 625 online applications on behalf of Broward County Resi	dents.	Complete	# of children served	279	2	279	367	925	KidCare	January 1, 2019	December 31, 2019

Q1 (Jan-Mar)		Activity Progress and Comments
	CONTRIBUTING PARTNERS	Lauderhill Mall, Career source, Broward County Schools, Feeding South Florida, K-Mart, ESOL Parent Leadership Council, Florid Children's Center, Head Start Program, Early Learning Coalition, Florida Consortium of Public Schools, Colgate, Walmart, Browa Tween SNAC Program, Florida Department of Health WIC program.
	PARTNER CONTRIBUTIONS	Head Start - referrals of uninsured children as per daily communication with parents, information is shared weekly; Career Sou Broward County Schools- access to information; DOH WIC Program- space at the WIC Centers
	FACILITATING FACTORS OF SUCCESS	Community 'Relationships- DOH WIC access
	BARRIERS/ISSUES ENCOUNTERED	Google search randomly takes Broward KidCare phone number off the search engine. It also reports the Broward DOH office a
	PLANS TO OVERCOME BARRIERS/ISSUES	Change in phone system is currently being resolved. Cannot control Google Search engines. WE periodically check the search
	UNANTICIPATED OUTCOMES (optional)	

orida Department of Health, Broward County, Early Learning Center, Jack & Jill oward Regional Health Planning Council navigator Program, Broward County Schools

Source- rapid response team; Early Learning Coalition- Space at the 5K health fair;

ce as closed. Current phone system changes rch engine and look for the map to report the incorrect information when it states the

		Broward County Community Health Improvement Plan Progress Reporting 1001 2019
	OVERALL ACTIVITY DELIVERABLES	In addition to the above mentioned activities, KidCare Outreach Staff assisted families to resolve 298 technical issues that resul 452 children acquiring health care coverage under one of the four KidCAre components. In addition, 2373 children were served
Q2 (Apr-Jun)		Activity Progress and Comments
	CONTRIBUTING PARTNERS	Career source, Broward County Schools, Joe DiMaggio Children's Hospital, Urban League,211 Broward, ESOL Parent Leadership Head Start Program, Early Learning Coalition, Florida Department of Health WIC program, Florida Department of Health Tobacc
	PARTNER CONTRIBUTIONS	Career Source- Rapid Response Presentations, Joe DiMaggio Children's Hospital space at event, Urban League- Baby shower, ES Head Start Program, referral of uninsured children-Early Learning , educational presentation to staff and parents, DOH WIC, spa
	FACILITATING FACTORS OF SUCCESS	Referrals from partners-WIC space
	BARRIERS/ISSUES ENCOUNTERED	AT one time KidCare Broward location and phone number was the only KidCare on google. It has been discovered that recently
	PLANS TO OVERCOME BARRIERS/ISSUES	The KidCAre program is looking to get an approval to have a KidCare Broward Facebook page. DOH MIS has been advised and v
	UNANTICIPATED OUTCOMES (optional)	KidCare Program has had a change in staffing this quarter.
	OVERALL ACTIVITY DELIVERABLES	In addition to the above mentioned activities, KidCare Outreach Staff assisted families to resolve 534 technical issues that resul 534 children acquiring health care coverage this quarter. KidCare Outreach staff has assisted families of 2,379 children resolve a
Q3 (Jul-Sep)		Activity Progress and Comments
	CONTRIBUTING PARTNERS	Career Source-, Joe DiMaggio Children's Hospital, Urban League, Early Learning Coalition-,Healthy Start Program, Florida Depar Services, Broward Health, Memorial Healthcare System, Lauderhill Mall, Children's Services Council of Broward County, City of S
	PARTNER CONTRIBUTIONS	Career Source- Rapid Response Team for dislocated Workers, Joe DiMaggio Children's Hospital- Events, Urban League- Baby Show, Healthy Start Program- referrals and baby shower invitation, Florida Department of Health WIC Services- location space for end Mental Health Services- assist with information to resolve issues, Broward Health- events, Baby shower, Enrollment for Back to events, Lauderhill Mall- Back to school Health Fair space, Children's Services Council of Broward County Back to school Extravage Presentation to principles, Community Care Plan- Immunization events, Early Steps Program- referrals.
	FACILITATING FACTORS OF SUCCESS	Back to school Outreach events and space at Wic centers
	BARRIERS/ISSUES ENCOUNTERED	Healthy Kids Call center Staff are not educated enough on the KidCare Program to properly inform clients on their accounts. Fa families do not have the proper immigration documentation.
	PLANS TO OVERCOME BARRIERS/ISSUES	Outreach Staff is collecting the names of the customer service representatives that do not have the proper training at the call constraining at the call constrained by the service representatives are families on the issue of public charge to let them know that KidCare is not a public charge, even though DCF representatives are
	UNANTICIPATED OUTCOMES (optional)	
	OVERALL ACTIVITY DELIVERABLES	In addition to the above mentioned activities, KidCare Outreach Staff assisted families to resolve 524 technical issues that resul 669 children acquiring health care coverage this quarter. KidCare Outreach staff has assisted families of 1,176 children resolve a
Q4 (Oct-Dec)		Activity Progress and Comments
	CONTRIBUTING PARTNERS	

sulted in the child's retention in the program. KidCare outreach activities resulted in ed this quarter via KidCare hotline guidance and assistance.

ip Council, Florida Department of Health, Broward County, Early Learning Center, cco Program. Broward Schools Health Program.

ESOL- Educational presentations to parents. Early Learning Center, parent eventspace at clinics and referrals.

ntly google has deleted all of Broward KidCare from the search engine.

d will looking into the situation

sulted in the child's retention in the program. KidCare outreach activities resulted in e an issue with their account resulting in retention onto the program.

partment of Health WIC Services, Broward County Schools, Henderson Mental Health f Sunrise, 1.1, Community Care Plan, Early Steps Program.

Showers, Early Learning Coalition- Space at North Lauderdale location for enrollment enrollment, Broward County Schools- Open House to enroll families, Henderson to school during immunizations event,, Memorial Healthcare System- enrollment vaganza and funding, City of Sunrise- enrollment events, Charter Schools of Florida-

Families are concerned about Public Charge and have fear of applying . Many

l centers and giving the information to Healthy Kids to address. We are educating the are telling them it is.. Unfortunately, there is nothing we can do for families whos

sulted in the child's retention in the program. KidCare outreach activities resulted in e an issue with their account resulting in retention onto the program.

 Broward County Community Health Improvement Plan Progress Reporting Tool 2019


 PARTNER CONTRIBUTIONS
 Barriers/Issues

 FACILITATING FACTORS OF SUCCESS
 Control

 BARRIERS/ISSUES ENCOUNTERED
 Control

 UNANTICIPATED OUTCOMES (optional)
 Control

 OVERALL ACTIVITY DELIVERABLES
 Control



Strategic Issue Area: Healthy Life Expectancy														
Goal: Reduce the Incidence of Communicable and Infectious Diseases Strategy: Decrease the incidence of STIs including HIV and eliminate Pe														
Objective 2.1: Decrease the rate of new HIV infection to 26.32 per 100	b,000 population by	December 2020												
Indicators	Baseline	Direction of Change	Unit of Measurement	Actual Annual Measure					Annual Target	3yr/5yr Plan Target	Dat	ta Source	Measure Notes	
The rate of new HIV infection per 100,000 population.	41.5 c/y 2016	Decrease	Rate of	37.9 (2018) 3				30.66	26.32	FI				
People living with HIV retained in care on ART.	69% c/y 2016	Increase	% of	70.9% (2018)				90%	90%	Departn	nent of Health			
People living with HIV retained in care on ART with a suppressed viral load.	64% c/y 2016	Increase	% of	88.5% (2018)				90%	90%	Department of Health				
The number of Broward County residents who get tested for HIV for the first time.	17,387 с/у 2016	Increase	# of	11,129 (2018)				18,256	21,134	Departn	nent of Health			
The number of perinatal transmissions of HIV.	2 c/y 2017	Decrease	# of	4 (2018)			0.0	0	Departn	nent of Health				
Activity 2.1.1					-									
Description	Person Responsible	Anticipated Co	ompletion Date	Status	Status Activity Progress Notes									
Increase the number of people newly diagnosed with HIV and lost to care who are enrolled in Test and Treat.	Communicable Disease Director	Decemb	er 1, 2020	On Schedule										
Actions														
Description		Action	n Status	Deliverables/Outputs of	Action	Q1 (Jan-Mar)	Q2 (Apr-Jun)	Q3 (Jul-Sep)	Q4 (Oct-Dec)	Key Partr	ers/Contracto	rs/Consultant	Actual Start Date	Finish/End Date
2.1.1.1 Maintain 5 Ryan White Part A providers as Test and Treat provide	ers.	On Sc	hedule	# of Ryan White providers participating in Test and Tre		5	5	7		Ryan White Part A Grantee Office, Ryan White Part A Providers		January 1, 2019	December 31, 2019	
2.1.1.2 Maintain 5 private providers as Test and Treat providers.		On Sc	hedule	# of private providers participating in Test and Treat		7	7	7 13		Private Healthcare Providers		Providers	January 1, 2019	December 31, 2019
2.1.1.3 Enroll 90% of newly diagnosed HIV positive individuals in Test an	d Treat.	OnSchedule		% of newly diagnosed individuals enrolled in Test and Treat		82%	74% 68%		Registered counseling and testing sites, hospitals, healthcare providers		January 1, 2019	December 31, 2019		
2.1.1.4 Increase the percentage of Test and Treat enrolled individuals th suppressed at 12 months after initiating treatment to 92%.	at are virally	On Sc	hedule	% of individuals that are vira suppressed	ally	87%	82%	72%		DOH BI	roward, Ryan V providers		January 1, 2019	December 31, 2019

Q1 Jan-Mar		Activity Progress and Comments
	CONTRIBUTING PARTNERS	Ryan White Part A Grantee Office, Test and Treat Champions: Ryan White Part A Providers , Test and Treat Contacts: Registered Co
	PARTNER CONTRIBUTIONS	Ryan White Part A Providers provide enrolled clients with same day appointments.
	FACILITATING FACTORS OF SUCCESS	Collaboration among various programs under the Communicable Disease Division and continuous communication with CBOs
	BARRIERS/ISSUES ENCOUNTERED	T&Ts not being called in within 2 business days or even at all. Not having proper information when calling in clients. CBOs not assig
	PLANS TO OVERCOME BARRIERS/ISSUES	Continue to meet with the community partners regarding linking clients to care ASAP and visit each location quarterly to discuss bo
	UNANTICIPATED OUTCOMES (optional)	Not being able to run reports in PE, having clients put in PE but not called in to the T&T line
	OVERALL ACTIVITY DELIVERABLES	From January 1st, 2019 to March 31st, 2019, 480 clients have been referred to the program; and of the those referred, 377 have be 300 (80%) are previous diagnosed HIV-positive individuals. Of those enrolled, 376 are on ART medication. Of the 480 referred, 16 re confirmatory after a positive rapid:4, Deceased:1). The total referred unable to locate clients is 53. There are 2 clients awaiting doct
Q2 Apr-Jun		Activity Progress and Comments
	CONTRIBUTING PARTNERS	Ryan White Part A Grantee Office, Test and Treat Champions: Ryan White Part A Providers , Test and Treat Contacts: Registered Co
	PARTNER CONTRIBUTIONS	Ryan White Part A Providers provide enrolled clients with same day appointments.
	FACILITATING FACTORS OF SUCCESS	Collaboration among various programs under the Communicable Disease Division and continuous communication with CBOs
	BARRIERS/ISSUES ENCOUNTERED	Receiving clients in a timely manner from internal programs and the Community Based Organizations being overwhelmed and miss
	PLANS TO OVERCOME BARRIERS/ISSUES	Currently, we are seeking other organizations that have providers that will see T&T clients. Also, working out a system internally so
	UNANTICIPATED OUTCOMES (optional)	
	OVERALL ACTIVITY DELIVERABLES	From April 1st, 2019 to June 30th, 2019, 447 clients have been referred to the program; and of the those referred, 331 have been e (72%) are previous diagnosed HIV-positive individuals. Of those enrolled, 331 are on ART medication. Of the 447 referred, 19 refuse confirmatory after a positive rapid:2, Deceased:1). The total referred unable to locate clients is 55. There are 19 clients awaiting do There were a total of 124 newly diagnosed clients referred and 92 of the referred were enrolled. The percentage of Test and Treat The 82% is derived from the May 2018 cohort (14 month lag time).
Q3 Jul-Sep		Activity Progress and Comments
	CONTRIBUTING PARTNERS	Ryan White Part A Grantee Office, Test and Treat Champions: Ryan White Part A Providers , Test and Treat Contacts: Registered Co
	PARTNER CONTRIBUTIONS	Ryan White Part A Providers provide enrolled clients with same day appointments.
	FACILITATING FACTORS OF SUCCESS	Continuous communication with CBOs as with internal Communicable Disease departments.
	BARRIERS/ISSUES ENCOUNTERED	Homeless & transient, providers not calling in Test & Treats and clients that have substance abuse issues.
	PLANS TO OVERCOME BARRIERS/ISSUES	We are meeting with two facilities that are looking to open housing units that will specifically be for newly diagnosed and previousl
	UNANTICIPATED OUTCOMES (optional)	
	OVERALL ACTIVITY DELIVERABLES	From April 1st, 2019 to June 30th, 2019, 447 clients have been referred to the program; and of the those referred, 331 have been ed (72%) are previous diagnosed HIV-positive individuals. Of those enrolled, 331 are on ART medication. Of the 447 referred, 19 refuse confirmatory after a positive rapid:2, Deceased:1). The total referred unable to locate clients is 55. There are 19 clients awaiting do There were a total of 124 newly diagnosed clients referred and 92 of the referred were enrolled. The percentage of Test and Treat The 82% is derived from the May 2018 cohort (14 month lag time).

Counseling and Testing Sites

signing Case Managers

both issues and strengths to tweak protocols.

been enrolled. Of the those enrolled, 77 (20%) are newly diagnosed HIV-positive individuals and refused the Test and Treat Program, 32 were ineligible (Jail:3, Out of Jurisdiction:24, Negative octors appointment. 80 clients received Navigation assistance from the Test and Treat Program.

Counseling and Testing Sites

issing opportunities to test & treat clients immediately by sending them away for return visits.

so that clients reporting or reported to other programs are made known to T&T within 48 hours.

n enrolled. Of the those enrolled, 92 (28%) are newly diagnosed HIV-positive individuals and 239 used the Test and Treat Program, 23 were ineligible (Jail:3, Out of Jurisdiction:17, Negative doctors appointment. 56 clients received Navigation assistance from the Test and Treat Program. at enrolled individuals that are virally suppressed at 12 months after initiating treatment is 69%.

Counseling and Testing Sites

Isly diagnosed clients. Also, visiting providers quarterly to re-educate on Test & Treat procedures.

n enrolled. Of the those enrolled, 92 (28%) are newly diagnosed HIV-positive individuals and 239 used the Test and Treat Program, 23 were ineligible (Jail:3, Out of Jurisdiction:17, Negative doctors appointment. 56 clients received Navigation assistance from the Test and Treat Program. at enrolled individuals that are virally suppressed at 12 months after initiating treatment is 69%.

Q4 Oct-Dec		Activity Progress and Comments
	CONTRIBUTING PARTNERS	Ryan White Part A Grantee Office, Test and Treat Champions: Ryan White Part A Providers , Test and Treat Contacts: Registered Co
	PARTNER CONTRIBUTIONS	
	FACILITATING FACTORS OF SUCCESS	
	BARRIERS/ISSUES ENCOUNTERED	
	PLANS TO OVERCOME BARRIERS/ISSUES	
	UNANTICIPATED OUTCOMES (optional)	
	OVERALL ACTIVITY DELIVERABLES	

Counseling and Testing Sites

A	Activity 2.1.2 Description	Person Responsible	Anticipated Completion Date	Status	Activity Progress Notes							
Ir	ncrease routine testing for HIV in the Healthcare Setting	Communicable Disease Director	December 1, 2020	On Schedule	Continue to promote routing testing for HIV in healthcare settings by conducting physician detailing and disseminating the FDOH Routine Testing literature to all healthcare providers.							
A	Actions			2								
	Description		Action Status	Deliverables/Outputs of	Action	Q1 (Jan-Mar)	Q2 (Apr-Jun)	Q3 (Jul-Sep)	Q4 (Oct-Dec)	Key Partners/Contractors/Consultant	Actual Start Date	Finish/End Date
	2.1.2.1 Conduct public health detailing to 96 Healthcare Providers to pro mplementation of routine testing.	mote the	On Schedule	# of Healthcare Provider det	ailed	102		607	7	DOH Broward	January 1, 2019	December 31, 201
	2.1.2.2 Contract with two hospital districts and one Federally Qualified Health Center (FQHC) for routine testing in the Emergency Departments and Primary Care Centers.		On Schedule	# of hospitals and FQHC under contract		1	2	Э		Hospital Districts, FQHC	January 1, 2019	December 31, 201
	2.3 Conduct 30 physician detailing visits to physician practices in the priority ecialties and priority zip codes monthly		On Schedule	# Physicians practices detailed		74		319		DOH Broward	January 1, 2019	December 31, 201
2	2.1.2.4 Recruit 55% of Physicians detailed to promote Routine HIV Testi	ng	On Schedule	Percent of Healthcare Provie recruited	ders	45% (46 providers)	36% (30 providers)	7% (22 practices)		DOH Broward, Healthcare Providers	January 1, 2019	December 31, 201
ar				Activity Progress and	l Comme	nts		-				
	CONTRIBUTING PARTNERS	None to report this	s quarter									
	PARTNER CONTRIBUTIONS	None to report this	quarter									
	FACILITATING FACTORS OF SUCCESS	None to report this	quarter									
	BARRIERS/ISSUES ENCOUNTERED	Data was not colle	cted on provider recruitment to ro	outine testing until 2/14/19; p	hysicians	detailed pric	or to that d	ate may or ma	y not perfor	m routine HIV testing but without documer	tation are recorded a	is not being recruited
	PLANS TO OVERCOME BARRIERS/ISSUES		een updated to streamline physicia	an detailing visit planning and	l tracking	form has bee	en updated	to include rec	ruitment fo	routine HIV testing and sexual health histo	ry taking.	
	UNANTICIPATED OUTCOMES (optional)	N/A										
	OVERALL ACTIVITY DELIVERABLES		ling field activities to enhance prov AQ session. A contract is in place v	-					-	Treat continue with 102 physicians that we ly Q2.	re visited at 74 practi	ces and participated

Broward County Community Health Improvement Plan Progress Report	rting Tool 2019
--	-----------------

Q2 Apr-Jun		Activity Progress and Comments
	CONTRIBUTING PARTNERS	None to report this quarter
	PARTNER CONTRIBUTIONS	None to report this quarter
	FACILITATING FACTORS OF SUCCESS	None to report this quarter
	BARRIERS/ISSUES ENCOUNTERED	Public health detailing efforts were scaled back as a majority of HIV prevention front-line staff were reassigned to the Hepatitis A ICS
	PLANS TO OVERCOME BARRIERS/ISSUES	Upon deactivation of Hepatitis A ICS activities, HIV prevention staff will resume normal activities.
	UNANTICIPATED OUTCOMES (optional)	N/A
	OVERALL ACTIVITY DELIVERABLES	Public health detailing field activities to enhance provider knowledge on PrEP, Routine sexual health history taking and HIV testing, a Resource. Contracts with Memorial Hospital and North Broward Hospital District were executed in early Q2.
Q3 Jul-Sep		Activity Progress and Comments
	CONTRIBUTING PARTNERS	None to report this quarter
	PARTNER CONTRIBUTIONS	None to report this quarter
	FACILITATING FACTORS OF SUCCESS	None to report this quarter
	BARRIERS/ISSUES ENCOUNTERED	None to report this quarter
	PLANS TO OVERCOME BARRIERS/ISSUES	
	UNANTICIPATED OUTCOMES (optional)	N/A
	OVERALL ACTIVITY DELIVERABLES	Public health detailing field activities to enhance provider knowledge on PrEP, Routine sexual health history taking and HIV testing, a are now in place with two FQHCs,Care Resource and Broward Community Health Centers.
Q4 Oct-Dec		Activity Progress and Comments
	CONTRIBUTING PARTNERS	
	PARTNER CONTRIBUTIONS	
	FACILITATING FACTORS OF SUCCESS	
	BARRIERS/ISSUES ENCOUNTERED	
	PLANS TO OVERCOME BARRIERS/ISSUES	
	UNANTICIPATED OUTCOMES (optional)	
	OVERALL ACTIVITY DELIVERABLES	

ICS response in Q2.

g, and Test/Treat reached 83 physicians at 34 practices. A contract is in place with an FQHC, Care

g, and Test/Treat has ramped up substantially to reach 607 physicians at 319 practices. Contracts

Description	Person Responsible	Anticipated Completion Date	Status						Activity Progress Notes			
Increase the percentage of high risk individuals on PrEP	Biomedical Interventions Specialist	December 1, 2020	On Schedule									
Actions												
Description		Action Status	Deliverables/Outputs of A	Action (Q1 (Jan-Mar)	Q2 (Apr-Jun)	Q3 (Jul-Sep)	Q4 (Oct-Dec)	Key Partners/Contractors/Consultant	Actual Start Date	Finish/End D	
2.1.3.1 Conduct 96 public health detailing and companion workshops implementation of PrEP.		On Schedule	# of Healthcare Provider deta		102	83	607		DOH Broward, PrEP Advisory Group, Pharmaceutical Companies	January 1, 2019	December 31,	
2.1.3.2 Recruit 48 Healthcare Providers to prescribe PrEP/nPEP for pe for HIV infection.	rsons at highest risk	On Schedule	# of Healthcare Providers red to provide PrEP/nPEP service	es.	53	30	15		Healthcare Providers	January 1, 2019	December 31,	
2.1.3.3 Link 500 clients to PrEP/nPEP services.		On Schedule	# of clients linked to PrEP/nP services.	PEP	435	363	311		Healthcare Providers, CBOs	January 1, 2019	December 31,	
2.1.3.4 Conduct 48 PrEP and nPEP educational activities.		On Schedule	# of PrEP and nPEP activities conducted		39	15	15 63		PrEP Advisory Group, CBOs, Pharmaceutical Companies, DOH Broward Programs	January 1, 2019	December 31	
2.1.3.5 Recognize 5 Healthcare Providers as PrEP/nPEP Providers of E	Not On Schedule	# of Healthcare Providers recognized						Healthcare Providers	January 1, 2019	December 31		
.1.3.6 Conduct 10 or more Get PrEP Broward presentations monthly		On Schedule	# of Get PrEP Broward Presentations		39	15	41		DOH Broward	January 1, 2019	December 31	
2.1.3.7 Conduct 30 physician detailing visits to physician practices in specialties and priority zipcodes monthly		On Schedule	# Physicians practices detaile		74	34	319		DOH Broward	January 1, 2019	December 31	
2.1.3.8 Recruit 55% of Physicians detailed to promote and/or prescril persons at highest risk for HIV infection	pe PrEP/nPEP for	On Schedule	Percent of Healthcare Pro recruited		2% (53 roviders)	36% (30 Providers	7% (22 practices)		DOH Broward, Healthcare Providers	January 1, 2019	December 31	
			Activity Progress and	Comments	5							
CONTRIBUTING PARTNERS	CBOs and Healthc	are Providers										
PARTNER CONTRIBUTIONS	PrEP services prov	ided to uninsured and insured pat	ients									
FACILITATING FACTORS OF SUCCESS												
BARRIERS/ISSUES ENCOUNTERED	Number of practic	es visited is behind target due to a	focus on practices with multi	ple provide	rs; the scop	pe of detaili	ng is being exp	anded this	quarter. "PrEP/nPEP Provider of Excellence	has not been define	ed and recogniti	
PLANS TO OVERCOME BARRIERS/ISSUES	The data system has been updated to streamline physician detailing visit planning.											
UNANTICIPATED OUTCOMES (optional)	N/A											
OVERALL ACTIVITY DELIVERABLES			sicians were detailed at 74 offices, with 53 (52%) of providers agreeing to prescribe or refer for PrEP. In partnership with AHF at Broward Wellness Center, DoH PrEP Program staff linked 435 clients to PrEP, 319 gible for navigation services (Broward County residents). 39 Get PrEP Broward presentations were conducted in the community.									

Q2 Apr-Jun		Activity Progress and Comments
	CONTRIBUTING PARTNERS	CBOs and Healthcare Providers
	PARTNER CONTRIBUTIONS	PrEP services provided to uninsured and insured patients
	FACILITATING FACTORS OF SUCCESS	
	BARRIERS/ISSUES ENCOUNTERED	Public health detailing efforts were scaled back as a majority of HIV prevention front-line staff were reassigned to the Hepatitis A IC: not been implemented.
	PLANS TO OVERCOME BARRIERS/ISSUES	Upon deactivation of Hepatitis A ICS activities, HIV prevention staff will resume normal activities.
	UNANTICIPATED OUTCOMES (optional)	N/A
	OVERALL ACTIVITY DELIVERABLES	83 physicians were detailed at 34 offices, with 30 (36%) of providers agreeing to prescribe or refer for PrEP. In partnership with AHF whom were eligible for navigation services (Broward County residents). 15 Get PrEP Broward presentations were conducted in the o
Q3 Jul-Sep		Activity Progress and Comments
	CONTRIBUTING PARTNERS	CBOs and Healthcare Providers
	PARTNER CONTRIBUTIONS	PrEP services provided to uninsured and insured patients
	FACILITATING FACTORS OF SUCCESS	
	BARRIERS/ISSUES ENCOUNTERED	Public health detailing efforts were scaled back as a majority of HIV prevention front-line staff were reassigned to the Hepatitis A IC
	PLANS TO OVERCOME BARRIERS/ISSUES	Upon deactivation of Hepatitis A ICS activities, HIV prevention staff will resume normal activities.
	UNANTICIPATED OUTCOMES (optional)	N/A
	OVERALL ACTIVITY DELIVERABLES	607 physicians were detailed at 319 offices, with 15 providers agreeing to prescribe or refer for PrEP. In partnership with AHF at Bro education activities including 41 Get PrEP Broward presentations were conducted in the community.
Q4 Oct-Dec		Activity Progress and Comments
	CONTRIBUTING PARTNERS	
	PARTNER CONTRIBUTIONS	
	FACILITATING FACTORS OF SUCCESS	
	BARRIERS/ISSUES ENCOUNTERED	
	PLANS TO OVERCOME BARRIERS/ISSUES	
	UNANTICIPATED OUTCOMES (optional)	
	OVERALL ACTIVITY DELIVERABLES	

۱		
l		

ICS response in Q2. "PrEP/nPEP Provider of Excellence" has not been defined and recognition has

AHF at Broward Wellness Center, DoH Rapid-PrEP Program staff linked 363 clients to PrEP, 265 of ne community.

ICS response in Q2. "PrEP/nPEP Provider of Excellence" has not been defined and recognition has

Broward Wellness Center, DoH Rapid-PrEP Program staff linked 311 clients to PrEP. 63 PrEP

Activity 2.1.4	/ity 2.1.4											
Description	Person Responsible	Anticipated Completion Date	Status						Activity Progress Notes			
Promote HIV prevention through Social Marketing, community engagement and outreach activities.	December 1, 2020	On Schedule										
Actions										_		
Description		Action Status	Deliverables/Outputs of A	Action	Q1 (Jan-Mar)	Q2 (Apr-Jun)	Q3 (Jul-Sep)	Q4 (Oct-Dec)	Key Partners/Contractors/Consultant	Actual Start Date	Finish/End Date	
2.1.4.1 Conduct 88 meetings of the Broward County HIV Prevention Planning Council (BCHPPC) and its Advisory Groups.		On Schedule	# of meetings held		20	18	23		DOH Broward , BCHPPC	January 1, 2019	December 31, 2019	
2.1.4.2 Distribute 2.4 million condoms directly and through community partners.		On Schedule	# of condoms distributed		915,190	533,773	1,013,850		DOH Broward, BRTA, CBOs	January 1, 2019	December 31, 2019	
2.1.4.3 Wrap 30 buses with the HIV Prevention Social Marketing Campaign.			# of buses wrapped		0	25	20		DOH Broward	January 1, 2019	December 31, 2019	
2.1.4.4 Wrap 12 truckside frames with the HIV Prevention Social Marke	ting Campaign.		# of trackside frames		0	0	0		DOH Broward	January 1, 2019	December 31, 2019	
2.1.4.5 Run 48 full page print advertisements in culturally diverse public	ations.	On Schedule	# of print advertisements		2	2	6		DOH Broward	January 1, 2019	December 31, 2019	
2.1.4.6 Run 196 television commercial spots of the HIV Prevention Social Campaign.	al Marketing		# of spots aired.		0	0	55		DOH Broward	January 1, 2019	December 31, 2019	
2.1.4.7 145 or greater BRTA Businesses are visited monthly		On Schedule	# of BRTA sites visited		505	420	311		DOH Broward, BRTA Businesses	January 1, 2019	December 31, 2019	
2.1.4.8 Leads and participates in 36 community events regarding HIV Pr	evention annually	On Schedule	# of community events		19	9	10)	DOH Broward, CBOs	January 1, 2019	December 31, 2019	
2.1.4.9 Conducts 136 community HIV Education Sessions annually		On Schedule	# of community HIV education sessions	n	50	28	41		DOH Broward	January 1, 2019	December 31, 2019	
2.1.4.10 Conduct 20 or more observational surveillance activates month	ıly	On Schedule	# of observational surveillance	ce 🛛	102	38	71		DOH Broward	January 1, 2019	December 31, 2019	
		•	Activity Progress and	Comment	is							

Q1 Jan-Mar

CONTRIBUTING PARTNERS	BRTA businesses, CBOs
PARTNER CONTRIBUTIONS	
FACILITATING FACTORS OF SUCCESS	
	Contracts were not in place during January 2019, therefore no condoms were distributed by contracted providers during that mon expired December 2018 and have not been renewed as yet.
PLANS TO OVERCOME BARRIERS/ISSUES	
UNANTICIPATED OUTCOMES (optional)	
OVERALL ACTIVITY DELIVERABLES	6 BCHPPC Advisory Group meetings were held in January and February, and 7 Advisory Group meeting were held in March, as well 168/month). 19 community HIV events were led or participated in, 50 HIV 101 educational sessions held in the community, and 10 Gay News PRIDE Fort Lauderdale edition, one in Salud al dia magazine (Spanish). Six radio discussions (Creole) were also conducte

nonth. The metric is ahead of schedule to be met regardless. Bus and truckside frame contracts

vell as a BCHPPC Full Council meeting in March. 505 BRTA Business partners were visited (averaging 102 observational surveillance activities conducted. 2 full page ads were run, one in South Florida cted. 915,190 condoms were distributed (849,390 by non-contracted agencies and DOH, 65,800 by

		Broward County Community Health Improvement Plan Progress Reporting Tool 2019
Q2 Apr-Jun		Activity Progress and Comments
	CONTRIBUTING PARTNERS	BRTA businesses, CBOs, contracted providers, Black AIDS Institute
	PARTNER CONTRIBUTIONS	BRTA businesses, CBOs, and contracted providers contributed to condom distribution and participated in BCHPPC meetings. The B
	FACILITATING FACTORS OF SUCCESS	
	BARRIERS/ISSUES ENCOUNTERED	A number of HIV prevention activities were scaled back as a majority of HIV prevention front-line staff were reassigned to the Hepa
	PLANS TO OVERCOME BARRIERS/ISSUES	Upon deactivation of Hepatitis A ICS activities, HIV prevention staff will resume normal activities.
	UNANTICIPATED OUTCOMES (optional)	N/A
	OVERALL ACTIVITY DELIVERABLES	7 BCHPPC Advisory Group meetings were held in April, 5 in May, and 6 in June, as well as a BCHPPC Full Council meeting in June. 42 led or participated in, 28 HIV 101 educational sessions held in the community, and 38 observational surveillance activities conducted with the Black AIDS Institute. Six radio discussions (2/month) were also conducted. 2 full-page print ads were placed in The Mirror,
Q2 Apr-Jun		Activity Progress and Comments
	CONTRIBUTING PARTNERS	BRTA businesses, CBOs, contracted providers, Black AIDS Institute
	PARTNER CONTRIBUTIONS	BRTA businesses, CBOs, and contracted providers contributed to condom distribution and participated in BCHPPC meetings.
	FACILITATING FACTORS OF SUCCESS	
	BARRIERS/ISSUES ENCOUNTERED	A number of HIV prevention activities were scaled back as a majority of HIV prevention front-line staff were reassigned to the Hepa
	PLANS TO OVERCOME BARRIERS/ISSUES	Upon deactivation of Hepatitis A ICS activities, HIV prevention staff will resume normal activities.
	UNANTICIPATED OUTCOMES (optional)	N/A
	OVERALL ACTIVITY DELIVERABLES	5 BCHPPC Advisory Group meetings were held in July, 8 in August, and 10 in September, including a BCHPPC Full Council meeting in participated in, 41 Get PrEP Broward educational sessions held in the community, and 71 observational surveillance activities cond Screens were used for advertising.
-		Activity Progress and Comments
	CONTRIBUTING PARTNERS	
	PARTNER CONTRIBUTIONS	
	FACILITATING FACTORS OF SUCCESS	
	BARRIERS/ISSUES ENCOUNTERED	
	PLANS TO OVERCOME BARRIERS/ISSUES	
	UNANTICIPATED OUTCOMES (optional)	
	OVERALL ACTIVITY DELIVERABLES	

Black AIDS Institute co-designed the marketing campaign directed towards Black women, which is

epatitis A ICS response in Q2. This impacted BRTA visits, observational surveillance, condom

. 420 BRTA Business partners were visited (averaging 140/month). 9 community HIV events were ucted. 25 buses were wrapped with messaging specific to Black women, developed in partnership ror, a magazine produced by South Florida Gay News.

epatitis A ICS response in Q2. This impacted BRTA visits substantially.

g in September. 311 BRTA Business partners were visited. 10 community HIV events were led or onducted. 6 Print Ads, 20 Bus Ads, 22,500 Palm Cards, 8 Radio spots (in Creole), and 55 Movie

	Description	Person Responsible	Anticipated Completion Date	Status					Activity Progress Notes					
_	page and educate Healthcare Providers in the prevention of perinatal	Perinatal Prevention Director	December 1, 2020	On Schedule										
Act	tions													
	Description		Action Status	Deliverables/Outputs of Act	ion Q1 (Jan-Ma	Q2 ar) (Apr-Ju	Q3 n) (Jul-Sep)	Q4 (Oct-Dec)	Key Partners/Contractors/Consultant	Actual Start Date	Finish/End Date			
	 2.1.5.1 Conduct HIV clinical/prevention grand rounds at eight (8) laboring hospitals on a quarterly basis. 2.1.5.2 Conduct asklis health detailing sisters 125 OB (C)(b) assettings 		On Schedule	# of grand rounds conducted.	7	16	3		DOH-Broward Perinatal HIV Director; birthing hospitals.	January 1, 2019	December 31, 20			
2.1	.5.2 Conduct public health detailing visits to 135 OB/GYN practices.		On Schedule	# of OB/GYN practices detailed	16	53	73		DOH Broward, Healthcare Providers	January 1, 2019	December 31, 20			
2.1	.5.3 Conduct public health detailing visits to 95 Pediatric practices.		On Schedule	# of Pediatricians practices det	ailed 0	6	10		DOH Broward, Healthcare Providers	January 1, 2019	December 31, 20			
	5.4 Educate 8 labor and delivery hospitals on updated protocols on pervention.	oerinatal HIV	On Schedule	# of Labor and Delivery Hospita educated	ls 8	8	8		DOH Broward, Labor and Delivery Hospitals	January 1, 2019	December 31, 20			
	2.1.5.5 Conduct chart reviews for 100% of HIV exposed newborns.		On Schedule	% of Chart reviews conducted	100%	100%	100%		DOH Broward, Labor and Delivery Hospitals	January 1, 2019	December 31, 20			
for	5.6 Ensure 100% of Labor and Delivery Hospitals have adopted HHS R the Use of ART Drugs in Pregnant HIV-1-Infected Women for Materna erventions to Reduce Perinatal HIV Transmission in the U.S.	On Schedule	% of hospitals adopting HHS Recommendations	100%	100%	100%		DOH Broward, Labor and Delivery Hospitals	January 1, 2019	December 31, 20				
	. .5.7 Hold two perinatal prevention symposiums for Maternal and Chil CH).	d Health Providers	On Schedule	# of perinatal prevention symposiums held	1	1	0		DOH-Broward, MCH Providers, Perinatal Provider Network	January 1, 2019	December 31, 2			
				Activity Progress and Co	omments									
	CONTRIBUTING PARTNERS	Healthy Start Coal	ition, 211, Broward Health System	s, Memorial Health Systems, Hea	althy Mothers, H	lealthy Babie	s, Urban Leagu	e, CDTC, Pre	miere OBGYN, CAN Community Health, BAR	C , OBGYNS				
	PARTNER CONTRIBUTIONS	ViiV pharmaceutic	al has partnered with DOH to help	with the Symposium										
	FACILITATING FACTORS OF SUCCESS	OBGYNs and Hosp	itals that call the perinatal team fo	or advise and guidance.										
	BARRIERS/ISSUES ENCOUNTERED	Women that come	e to deliver here without no PNC a	nd no labs. Women that do not s	eek PNC until d	elivery.								
	PLANS TO OVERCOME BARRIERS/ISSUES	Barriers to care are	e systemic but we continue to try a	and get women into care early.										
	UNANTICIPATED OUTCOMES (optional)													
	OVERALL ACTIVITY DELIVERABLES	Case managed 39	women, 14 deliveries all with one	negative PCR (not detected), 16	OBGYNs seen, N	/let with the	Seminole tribes	to provide e	education to the staff, 7 Grad Rounds, educa	ited nursing students	from Kaiser on			
				Activity Progress and Co	omments									
	CONTRIBUTING PARTNERS	Healthy Start Coal	ition, 211, Broward Health System	s, Memorial Health Systems, Hea	althy Mothers, H	lealthy Babie	s, Urban Leagu	e, CDTC, Pre	miere OBGYN, CAN Community Health, BAR	C , OBGYNS				
	PARTNER CONTRIBUTIONS	ViiV pharmaceutic	al and CLEAR Health has partnered	d with DOH to help with the Sym	posium									
	FACILITATING FACTORS OF SUCCESS		itals that call the perinatal team fo											
	BARRIERS/ISSUES ENCOUNTERED	Women that come	e to deliver here without no PNC a	nd no labs. Women that do not s	eek PNC until d	elivery								
	PLANS TO OVERCOME BARRIERS/ISSUES	Barriers to care are	e systemic but we continue to try a	and get women into care early.										
	UNANTICIPATED OUTCOMES (optional)													

Broward County Community Health Improvement Plan Progress Reporting Tool 2019 Q3 **Activity Progress and Comments** Jul-Sep **CONTRIBUTING PARTNERS** Healthy Start Coalition, 211, Broward Health Systems, Memorial Health Systems, Healthy Mothers, Healthy Babies, Urban League, CDTC, Premiere OBGYN, CAN Community Health, BARC, OBGYNS, Northwest MC PARTNER CONTRIBUTIONS ViiV pharmaceutical and CLEAR Health has partnered with DOH to help with the Symposium **FACILITATING FACTORS OF SUCCESS** OBGYNs and Hospitals that call the perinatal team for advise and guidance. **BARRIERS/ISSUES ENCOUNTERED** Women that come to deliver here without no PNC and no labs. Women that do not seek PNC until delivery and undocumented women scared of ICE. Barriers to care are systemic but we continue to try and get women into care early. PLANS TO OVERCOME BARRIERS/ISSUES **UNANTICIPATED OUTCOMES (optional)** Case managed 110 women, 56 deliveries all with one negative PCR (not detected), 73 OBGYNs seen, 19 Grand Rounds, educated nursing students from Kaiser on Perinatal HIV. **OVERALL ACTIVITY DELIVERABLES** Q4 **Activity Progress and Comments** Oct-Dec **CONTRIBUTING PARTNERS** PARTNER CONTRIBUTIONS **FACILITATING FACTORS OF SUCCESS BARRIERS/ISSUES ENCOUNTERED** PLANS TO OVERCOME BARRIERS/ISSUES **UNANTICIPATED OUTCOMES (optional) OVERALL ACTIVITY DELIVERABLES** Activity 2.1.6 Person **Anticipated Completion Date** Description Status **Activity Progress Notes** Responsible Perinatal Promote HIV prevention through Social Marketing, community Prevention December 31, 2020 On Schedule engagement and outreach activities. Director Actions Q3 Q1 Q2 Description **Action Status Deliverables/Outputs of Action** (Jan-Mar) (Apr-Jun) (Jul-Sep) 2.1.6.1 Conduct 12 meetings of the Perinatal Providers Network. On Schedule # of meetings held 3 3 3 2.1.6.2 Participate in two community baby showers for African American and Haitian On Schedule Pregnant women. # of baby showers participated in 2 3 1 2.1.6.3 Provide four educational presentations for OB/GYN nursing students. On Schedule 2 1 1 # of presentations Q1 **Activity Progress and Comments** Jan-Mar **CONTRIBUTING PARTNERS** Healthy Start Coalition, 211, Broward Health Systems, Memorial Health Systems, Healthy Mothers, Healthy Babies, Urban League, CDTC, Premiere OBGYN PARTNER CONTRIBUTIONS Kaiser University, CDTC TOPWA program, the eight Hospitals with LD, **FACILITATING FACTORS OF SUCCESS** I provide two presentations on Perinatal HIV and CS to the upcoming Nursing students at Kaiser twice a yearly **BARRIERS/ISSUES ENCOUNTERED** none N/A PLANS TO OVERCOME BARRIERS/ISSUES Zero transmission of Maternal HIV Transmission! **UNANTICIPATED OUTCOMES (optional)** Conducted 3 Perinatal HIV Providers Network meetings, Plan to work the Healthy Start baby showers for the Black women and the Haitian women. Presentation at Kaiser to the Nurses on Perinatal HIV & CS. **OVERALL ACTIVITY DELIVERABLES**

Q4 (Oct-Dec)	Key Partners/Contractors/Consultant	Actual Start Date	Finish/End Date		
	DOH Broward, Perinatal Providers Network	January 1, 2019	December 31, 2019		
	DOH Broward, MCH Providers	January 1, 2019	December 31, 2019		
	DOH Broward, Keiser University	January 1, 2019	December 31, 2019		

		Broward County Community Health Improvement Plan Progress Reporting Tool 2019
Q2		Activity Progress and Comments
Apr-Jun		
	CONTRIBUTING PARTNERS	Healthy Start Coalition, 211, Broward Health Systems, Memorial Health Systems, Healthy Mothers, Healthy Babies, Urban League, C
	PARTNER CONTRIBUTIONS	Keiser University, CDTC TOPWA program, the eight Hospitals with LD,
	FACILITATING FACTORS OF SUCCESS	I provide two presentations on Perinatal HIV and CS to the upcoming Nursing students at Keiser twice a yearly
	BARRIERS/ISSUES ENCOUNTERED	undocumented women are afraid to seek care and treatment due to ICE.
	PLANS TO OVERCOME BARRIERS/ISSUES	
	UNANTICIPATED OUTCOMES (optional)	Zero transmission of Maternal HIV Transmission!
	OVERALL ACTIVITY DELIVERABLES	Conducted 6 Perinatal HIV Providers Network meetings, completed work on the Healthy Start baby showers for the Black women a
Q3 Jul-Sep		Activity Progress and Comments
	CONTRIBUTING PARTNERS	Healthy Start Coalition, 211, Broward Health Systems, Memorial Health Systems, Healthy Mothers, Healthy Babies, Urban League, (
	PARTNER CONTRIBUTIONS	Kaiser University, CDTC TOPWA program, the eight Hospitals with LD,
	FACILITATING FACTORS OF SUCCESS	I provide three presentations on Perinatal HIV and CS to the upcoming Nursing students at Keiser every quarter.
	BARRIERS/ISSUES ENCOUNTERED	none
	PLANS TO OVERCOME BARRIERS/ISSUES	N/A
	UNANTICIPATED OUTCOMES (optional)	Zero transmission of Maternal HIV Transmission!
	OVERALL ACTIVITY DELIVERABLES	Conducted 3 Perinatal HIV Providers Network meetings, Plan to work the Healthy Start baby showers for the Haitian and Hispanic v
Q4 Oct-Dec		Activity Progress and Comments
	CONTRIBUTING PARTNERS	
	PARTNER CONTRIBUTIONS	
	FACILITATING FACTORS OF SUCCESS	
	BARRIERS/ISSUES ENCOUNTERED	
	PLANS TO OVERCOME BARRIERS/ISSUES	
	UNANTICIPATED OUTCOMES (optional)	
	OVERALL ACTIVITY DELIVERABLES	
	OVERALL ACTIVITY DELIVERABLES	

e, CDTC, Premiere OBGYN

n and the Haitian women. Presentation at Keiser to the Nurses on Perinatal HIV & CS. We had a

e, CDTC, Premiere OBGYN

c women. Presentation at Kaiser to the Nurses on Perinatal HIV & CS.

ŀ	Activity 2.1.7											
_	Description	Person Responsible	Anticipated Completion Date	Status						Activity Progress Notes		
	Increase the number of HIV positive pregnant women who have undetectable viral loads.	Perinatal Prevention Director	December, 2018	On Schedule								
ŀ	Actions								_		_	
	Description 2.1.7.1 Provide case management services to 100% of HIV positive pregnant women.		Action Status	Deliverables/Outputs of	Action	Q1 (Jan-Mar)	Q2 (Apr-Jun)	Q3 (Jul-Sep)	Q4 (Oct-Dec)	Key Partners/Contractors/Consultant	Actual Start Date	Finish/End Date
2			On Schedule	% of HIV positive pregnant v receiving case management		100%	100%	100%		OB/GYN's, DOH Broward	January 1, 2019	December 31, 2019
	2.1.7.2 Provide voluntary Modified Directly Observed Therapy (MDOT) t positive pregnant women who are not adherent to ART.	o 100% HIV	On Schedule	% MDOT provided		0	0	0		DOH Broward	January 1, 2019	December 31, 2019
Q1 n-Mar			Activity Progress and Comments									
	CONTRIBUTING PARTNERS	Healthy Start Coalition, 211, Broward Health Systems, Memorial Health Systems, Healthy Mothers, Healthy Babies, Urban League, CDTC, Premiere OBGYN, BARC, Sunlife OBGYN										
	PARTNER CONTRIBUTIONS		unlife and Cora E Braynon OBGYS.									
	FACILITATING FACTORS OF SUCCESS	We have a good co	ollaboration with the OBGYNs men	tioned above that take care	of our HIV	+ pregnant w	vomen.					
	BARRIERS/ISSUES ENCOUNTERED	not at this time										
	PLANS TO OVERCOME BARRIERS/ISSUES											
	UNANTICIPATED OUTCOMES (optional)											
	OVERALL ACTIVITY DELIVERABLES	39 women are case	e managed and in care and on med	dication.								
Q2 or-Jun				Activity Progress and	d Commen	its						
	CONTRIBUTING PARTNERS	Healthy Start Coali	tion, 211, Broward Health Systems	s, Memorial Health Systems,	Healthy M	others, Healt	thy Babies,	Urban Leagu	e, CDTC, Pre	miere OBGYN, BARC, Sunlife OBGYN		
	PARTNER CONTRIBUTIONS	CDTC, Premiere, Su	unlife and Cora E Braynon OBGYS.									
_	FACILITATING FACTORS OF SUCCESS	We have a good co	ollaboration with the OBGYNs men	tioned above that take care	of our HIV	+ pregnant w	vomen.					
	BARRIERS/ISSUES ENCOUNTERED	not at this time										
	PLANS TO OVERCOME BARRIERS/ISSUES											
	UNANTICIPATED OUTCOMES (optional)											
	OVERALL ACTIVITY DELIVERABLES	74 women are case	e managed and in care and on med	dication.								

_		Broward County Community Health Improvement Plan Progress Reporting Tool 2019
Q3 Jul-Sep		Activity Progress and Comments
	CONTRIBUTING PARTNERS	Healthy Start Coalition, 211, Broward Health Systems, Memorial Health Systems, Healthy Mothers, Healthy Babies, Urban League, Cl
	PARTNER CONTRIBUTIONS	CDTC, Premiere, Sunlife and Cora E Braynon OBGYNS.
	FACILITATING FACTORS OF SUCCESS	We have a good collaboration with the OBGYNs mentioned above that take care of our HIV + pregnant women.
	BARRIERS/ISSUES ENCOUNTERED	none
	PLANS TO OVERCOME BARRIERS/ISSUES	
	UNANTICIPATED OUTCOMES (optional)	
	OVERALL ACTIVITY DELIVERABLES	110 women are case managed and in care and on medication.
Q4 Oct-Dec		Activity Progress and Comments
	CONTRIBUTING PARTNERS	
	PARTNER CONTRIBUTIONS	
	FACILITATING FACTORS OF SUCCESS	
	BARRIERS/ISSUES ENCOUNTERED	
	PLANS TO OVERCOME BARRIERS/ISSUES	
	UNANTICIPATED OUTCOMES (optional)	
	OVERALL ACTIVITY DELIVERABLES	

e, CDTC, Premiere OBGYN, BARC, Sunlife OBGYN

Objective 2.2 Eliminate Congenital Syphilis									
Indicators	Baseline	Direction of Change	Actual Annual Measure		Annual Target	3yr/5yr Plan Target	Data Source	Measure Notes	
Eliminate the incidence of congenital syphilis.	11 c/y 2017	Decrease	# of	5 (2018)	0	0	FL CHARTS		


Activity 2.2.1	ctivity 2.2.1											
Description	Person Responsible	Anticipated Completion Date	Status	Activity Progress Notes								
Ensure accurately and timely treatment for pregnant women diagnosed with synchilis.	Congenital Syphilis Coordinator	December 31, 2020 On Schedule										
Description		Action Status	Deliverables/Outputs of Actio	on Q (Jan-	1 Mar) (Ap	Q2 Apr-Jun)	Q3 (Jul-Sep)	Q4 (Oct-Dec)	Key Partners/Contractors/Consultant	Actual Start Date	Finish/End Date	
2.2.1.1 Conduct grand rounds at eight (8) laboring hospitals on a quarterly basis.		On Schedule	# of grand rounds conducted.	3	3	10	16		DOH-Broward Perinatal HIV Director; birthing hospitals.	January 1, 2019	December 31, 2019	
2.2.1.2 Conduct public health detailing visits to 135 OB/GYN practices.		On Schedule	# of OB/GYN practices detailed	d 10	6	53	73		DOH Broward, Healthcare Providers	January 1, 2019	December 31, 2019	
2.2.1.3 Educate 8 labor and delivery hospitals on updated protocols on c	ongenital syphilis.	i On Schedule	# of Labor and Delivery Hospit educated	tals 8	3	4	8		DOH Broward, Labor and Delivery Hospitals	January 1, 2019	December 31, 2019	
2.2.1.4 . Conduct chart reviews for 100% of syphilis exposed newborns.		On Schedule	% of Chart reviews conducted	100	0% 1	100%	100%		DOH Broward, Labor and Delivery Hospitals	January 1, 2019	December 31, 2019	
2.2.1.5 Provide case management services to 100% of pregnant women diagnosed with syphilis.		l On Schedule	% of pregnant women receiving case management services.	ing 100	0% 1	100%	100%		DOH Broward	January 1, 2019	December 31, 2019	
2.2.1.6 Retest 100% of pregnant women diagnosed with syphilis followin detect reinfection prior to delivery.	g treatment to	On Schedule	% of pregnant women reteste	ed 100	0% 1	100%	100%		DOH Broward	January 1, 2019	December 31, 2019	

Q1 Jan-Mar		Activity Progress and Comments								
	CONTRIBUTING PARTNERS	Healthy Start Coalition, 211, Broward Health Systems, Memorial Health Systems, Healthy Mothers, Healthy Babies, Urban League, G								
	PARTNER CONTRIBUTIONS	Cora Braynon, Sunlife OBGYN, Premiere OBGYN and the 8 hospitals.								
	FACILITATING FACTORS OF SUCCESS	That we try to get these women early tested and treated. We physically take them to get treatment.								
	BARRIERS/ISSUES ENCOUNTERED	Lack of PNC or no Prenatal Care.								
	PLANS TO OVERCOME BARRIERS/ISSUES	We move forward guiding them to care and treatment.								
	UNANTICIPATED OUTCOMES (optional)									
	OVERALL ACTIVITY DELIVERABLES	To date we have 2 Congenital Syphilis that had no PNC and tested at delivery. 112 maternal that were followed and tested and som								
Q2 Apr-Jun		Activity Progress and Comments								
	CONTRIBUTING PARTNERS	Healthy Start Coalition, 211, Broward Health Systems, Memorial Health Systems, Healthy Mothers, Healthy Babies, Urban League, G								
	PARTNER CONTRIBUTIONS	Cora Braynon, Sunlife OBGYN, Premiere OBGYN and the 8 hospitals.								
	FACILITATING FACTORS OF SUCCESS	That we try to get these women early tested and treated. We physically take them to get treatment.								
	BARRIERS/ISSUES ENCOUNTERED	Lack of PNC or no Prenatal Care. And undocumented women are afraid of ICE.								
	PLANS TO OVERCOME BARRIERS/ISSUES	We move forward guiding them to care and treatment.								
	UNANTICIPATED OUTCOMES (optional)									
	OVERALL ACTIVITY DELIVERABLES	To date we have 3 Congenital Syphilis that had no PNC and tested at delivery. 146 maternal that were followed and tested and som								
Q3 Jul-Sep		Activity Progress and Comments								
	CONTRIBUTING PARTNERS	Healthy Start Coalition, 211, Broward Health Systems, Memorial Health Systems, Healthy Mothers, Healthy Babies, Urban League, (
	PARTNER CONTRIBUTIONS	Cora Braynon, Sunlife OBGYN, Premiere OBGYN and the 8 hospitals.								
	FACILITATING FACTORS OF SUCCESS	That we try to get these women early tested and treated. We physically take them to get treatment.								
	BARRIERS/ISSUES ENCOUNTERED	Lack of PNC or no Prenatal Care. And undocumented women are afraid of ICE.								
	PLANS TO OVERCOME BARRIERS/ISSUES	We move forward guiding them to care and treatment.								
	UNANTICIPATED OUTCOMES (optional)									
	OVERALL ACTIVITY DELIVERABLES	To date we have 6 Congenital Syphilis that had no PNC and tested at delivery. 154 maternal that were followed and tested and som								
Q4 Oct-Dec		Activity Progress and Comments								
	CONTRIBUTING PARTNERS									
	PARTNER CONTRIBUTIONS									
	FACILITATING FACTORS OF SUCCESS									
	BARRIERS/ISSUES ENCOUNTERED									
	PLANS TO OVERCOME BARRIERS/ISSUES									
	UNANTICIPATED OUTCOMES (optional)									
	OVERALL ACTIVITY DELIVERABLES									

, CDTC, Premiere OBGYN
me treated.
, CDTC, Premiere OBGYN
me treated.
, CDTC, Premiere OBGYN
me treated.

A	ctivity 2.2.2											
	Description	Person Responsible	Anticipated Completion Date	Status						Activity Progress Notes		
	renatal care.	Perinatal Prevention Director	December 31, 2020	On Schedule								
A	ctions										_	
	Description		Action Status	Deliverables/Outputs of	Action	Q1 (Jan-Mar)	Q2 (Apr-Jun)	Q3 (Jul-Sep)	Q4 (Oct-Dec)	Key Partners/Contractors/Consultant	Actual Start Date	Finish/End Date
2.	.2.2.1 Conduct public health detailing visits to 135 OB/GYN practices.		On Schedule	# of OB/GYN practices detail	iled	16	54	73		DOH Broward, Healthcare Providers	January 1, 2019	December 31, 201
2.	2.2.2 Wrap 20 buses with the Congenital Syphilis Social Marketing Cam	paign.	On Schedule	# of buses wrapped		0	0	0		DOH Broward	January 1, 2019	December 31, 201
2.	.2.2.3 Post 100 interior bus cards with the Congenital Syphilis Social Ma	rketing Campaign.	On Schedule	# of interior bus cards		0	0	0		DOH Broward	January 1, 2019	December 31, 201
2.	2.2.2.4 Post 90 retail frames with the Congenital Syphilis Social Marketing Campaign.		On Schedule	# of retail frames		0	0	0		DOH Broward	January 1, 2019	December 31, 201
2.	.2.2.5 Distribute 10,000 Congenital Syphilis palm cards.	0,000 Congenital Syphilis palm cards. On Schedule # of palm cards di		# of palm cards distributed		TBA	0	0		DOH Broward	January 1, 2019	December 31, 201
2.	.2.2.6 Run 9 full page print advertisements in culturally diverse publicati	ons.	On Schedule	# of print advertisements		0	0	0		DOH Broward	January 1, 2019	December 31, 201
ar				Activity Progress and								
			tion, 211, Broward Health Systems Hospitals on board with the Syphi		Healthy Mo	others, Heal	thy Bables,	Urban Leagu	e, CDTC, Pre	miere OBGYN		
			s of Protect your Baby Palm cards	•								
	BARRIERS/ISSUES ENCOUNTERED											
	PLANS TO OVERCOME BARRIERS/ISSUES											
	UNANTICIPATED OUTCOMES (optional)											
	OVERALL ACTIVITY DELIVERABLES	The marketing cam	paign (bus wraps, interior bus car	ds, retail frames) ran from De	ecember 4 2	2017 thru N	/larch 25, 2	018.				
ın				Activity Progress and	d Comment	ts						
					Healthy Mo	others, Heal	thy Babies,	Urban Leagu	e, CDTC, Pre	miere OBGYN, Can Community Health and S	Sunlife OBGYNs	
			Hospitals on board with the Syphi	•								
	FACILITATING FACTORS OF SUCCESS	Received thousand	s of Protect your Baby Palm cards	and distributed to all the OB	GYNs.							
	BARRIERS/ISSUES ENCOUNTERED											
	PLANS TO OVERCOME BARRIERS/ISSUES											
	UNANTICIPATED OUTCOMES (optional)											
	OVERALL ACTIVITY DELIVERABLES	The marketing cam	paign (bus wraps, interior bus car	ds, retail frames) ran from De	ecember 42	2017 thru N	/larch 25, 2	018. Unsure i	f we will be a	ble to continue and if funds available.		

Q3		A sticity December and Comments
Jul-Sep		Activity Progress and Comments
	CONTRIBUTING PARTNERS	
	PARTNER CONTRIBUTIONS	
	FACILITATING FACTORS OF SUCCESS	
	BARRIERS/ISSUES ENCOUNTERED	
	PLANS TO OVERCOME BARRIERS/ISSUES	
	UNANTICIPATED OUTCOMES (optional)	
	OVERALL ACTIVITY DELIVERABLES	
Q4		Activity Progress and Comments
Q4 Oct-Dec		Activity Progress and Comments
	CONTRIBUTING PARTNERS	Activity Progress and Comments
	CONTRIBUTING PARTNERS PARTNER CONTRIBUTIONS	Activity Progress and Comments
		Activity Progress and Comments
	PARTNER CONTRIBUTIONS	Activity Progress and Comments
	PARTNER CONTRIBUTIONS FACILITATING FACTORS OF SUCCESS	Activity Progress and Comments
	PARTNER CONTRIBUTIONS FACILITATING FACTORS OF SUCCESS BARRIERS/ISSUES ENCOUNTERED	Activity Progress and Comments



Oh	jective 2.3 Decrease the rate of early syphilis per 100,000 populatior	n hy 2020	Broward	County Comn	nunity Health Improvem	ient Pla	n Progress	Reportin	g 1001 2019	,					
	Indicators	Baseline	Direction of Change	Unit of Measurement		Actua	l Annual Me	asure			Annual Target	3yr/5yr Plan Target	Dat	a Source	Measure Notes
De	crease the rate of early syphilis per 100,000 population.	38.72 c/y 2016	Decrease	Rate of			58.1 (2018)				34.36	30 FL CHARTS			
Ac	tivity 2.3.1														
	Description	Person Responsible	Anticipated Co	ompletion Date	Status						Activity Progress Notes				
		STD Program Manager	December 31, 2020 UN Schedule												
	Description		Action	Status	Deliverables/Outputs of	Action	Q1 (Jan-Mar)	Q2 (Apr-Jun)	Q3 (Jul-Sep)	Q4 (Oct-Dec)	Key Partn	iers/Contractor	rs/Consultant	Actual Start Date	Finish/End Date
	B.1.1 Fund 3 Community Based Organizations (CBOs) to provide STD te proportionately affected groups in outreach settings.	esting to	ting to Complete # o		# of CBO's funded		3	3	3		CBOs, DOH	Broward		January 1, 2019	December 31, 201
	3.1.2 Provide 23,520 visits for STD clinical services.		On Sc	hedule	# of visits provided		9249	10,849	11,971		DOH Browa Foundation	rd, AIDS Health	care	January 1, 2019	December 31, 201
2.3	3.1.3 Provide STD partner services to 100% of patients diagnosed with	syphilis.	On Sc	hedule	% of patients receiving partr services	ner	37%	18%	30%		DOH Browa Foundation	H Broward, AIDS Healthcare January 1, 2019 December 3:			December 31, 201
2.3	3.1.4 Conduct public health detailing visits to 50 physician practices.		On Sc	hedule	# of physician practices deta	ailed	25	37	25						December 31, 201
lar					Activity Progress and	d Comme	nts								
	CONTRIBUTING PARTNERS	CBOS and AIDS Hea													
	PARTNER CONTRIBUTIONS	AFH Broward Well	ness Center ensu	ires patients are a	adequately according to CDC	guideline	s. PrEP is also	o offer to th	ose who quali	fies, free of o	charge.				
	FACILITATING FACTORS OF SUCCESS	STD DIS provides tr	ransportation for	clients who does	not have transportation to g	get to and	from their a	opointment	S.						
	-				r treatment /evaluation										
	-	STD DIS will contin	ue to pursue tho	se client in the file	ed and offer treatment at BW	/C, also er	ncourage the	clients to b	ring their sex	partners with	n them for ev	valuation and p	reventative trea	atment.	
	UNANTICIPATED OUTCOMES (optional)	T I 0.010													
	OVERALL ACTIVITY DELIVERABLES	There were 9,249 \	visits for STD Clin	ical services this o	quarter.										
un					Activity Progress and	d Comme	nts								
_		CBOS and AIDS Hea								<u></u>	1				
	PARTNER CONTRIBUTIONS			•	adequately according to CDC	-			•	nes, free of o	marge.				
		-	-		not have transportation to g	get to and	nom their a	pointment	5.						
					^r treatment /evaluation ed and offer treatment at BW			clients to b	ring their cove	harthors with	them for a	valuation and n	roventative tree	atmont	
			ue to pursue tho:		eu anu oner tredtment di BW	rc, aiso el	icourage the		ing their sex			valuation and p			
_	UNANTICIPATED OUTCOMES (optional) OVERALL ACTIVITY DELIVERABLES	There were 10,849	visits for STD Cli	nical services this	quarter										
	OVERALL ACTIVITY DELIVERABLES	111616 WEIE 10,649		incal selvices tills	quarter.										

Broward County Community Health Improvement Plan Progress Reporting Too	l 2019
---	--------

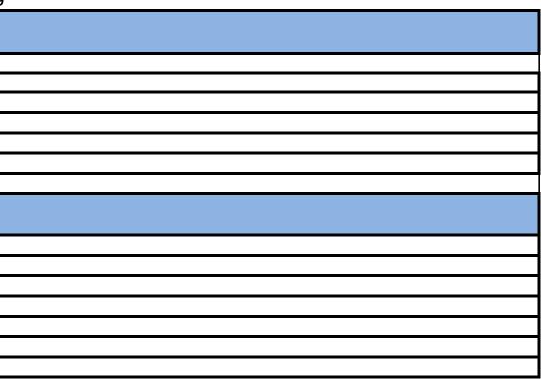
Q3 Jul-Sep		Activity Progress and Comments							
	CONTRIBUTING PARTNERS	CBOS and AIDS Healthcare Foundation							
	PARTNER CONTRIBUTIONS	AFH Broward Wellness Center ensures patients are adequately according to CDC guidelines. PrEP is also offer to those who qualifies							
	FACILITATING FACTORS OF SUCCESS	STD DIS provides transportation for clients who does not have transportation to get to and from their appointments.							
	BARRIERS/ISSUES ENCOUNTERED	Patients are not showing up for their doctors visit for treatment /evaluation							
	PLANS TO OVERCOME BARRIERS/ISSUES	STD DIS will continue to pursue those client in the filed and offer treatment at BWC, also encourage the clients to bring their sex par							
	UNANTICIPATED OUTCOMES (optional)								
	OVERALL ACTIVITY DELIVERABLES	There were 11,971 visits for STD Clinical services this quarter.							
Q4 Oct-De	Activity Progress and Comments								
	CONTRIBUTING PARTNERS								
	PARTNER CONTRIBUTIONS								
	FACILITATING FACTORS OF SUCCESS								
	BARRIERS/ISSUES ENCOUNTERED								
	PLANS TO OVERCOME BARRIERS/ISSUES								
	UNANTICIPATED OUTCOMES (optional)								
	OVERALL ACTIVITY DELIVERABLES								

fies, free of charge.

partners with them for evaluation and preventative treatment.

	Activity 2.3.2											
	Description	Person Responsible	Anticipated Completion Date	Status						Activity Progress Notes		
	Promote syphilis prevention through community engagement and outreach activities.	Communicable Disease Director	December 1, 2020									
	Actions					_			_		_	
	Description		Action Status	Deliverables/Outputs of A	Action	Q1 (Jan-Mar)	Q2 (Apr-Jun)	Q3 (Jul-Sep)	Q4 (Oct-Dec)	Key Partners/Contractors/Consultant	Actual Start Date	Finish/End Date
	2.3.2.1 Distribute 2.4 million condoms directly and through community	partners.	On Schedule	# of condoms distributed		915,190	533,773	1,146,965		DOH Broward, BRTA, CBOs	January 1, 2019	December 31, 2019
	2.3.2.2 Conduct 5 STD testing outreach events targeted to priority population	llations.	On Schedule	# of testing outreach events		3	3	C		CBOs, Faith Based Institutions, DOH- Broward.	January 1, 2019	December 31, 2019
	2.3.2.3 Conduct 4 appearances on Haitian Radio to promote syphilis pre	vention.	On Schedule	# of radio promotions		3	6	6	5	Radio Stations, DOH - Broward	January 1, 2019	December 31, 2019
Q 1 Jan-Mar				Activity Progress and	l Comme	nts						
	CONTRIBUTING PARTNERS	CBOs										
	PARTNER CONTRIBUTIONS											
	FACILITATING FACTORS OF SUCCESS											
	BARRIERS/ISSUES ENCOUNTERED											
	PLANS TO OVERCOME BARRIERS/ISSUES											
	UNANTICIPATED OUTCOMES (optional)											
	OVERALL ACTIVITY DELIVERABLES	915,190 condoms	were distributed (849,390 by non-	-contracted agencies and DOI	H, 65,800	by contract	ed agencies	5).				
0.1	OVERALL ACTIVITY DELIVERABLES											
Q 2 Apr-Jun				Activity Progress and	Comme	nts						
	CONTRIBUTING PARTNERS	CBOs										
	PARTNER CONTRIBUTIONS											
	FACILITATING FACTORS OF SUCCESS											
	BARRIERS/ISSUES ENCOUNTERED											
	PLANS TO OVERCOME BARRIERS/ISSUES											
	UNANTICIPATED OUTCOMES (optional)											
	OVERALL ACTIVITY DELIVERABLES											

Broward County Community Health Improvement Plan Progress Reporting Tool 2019 Q 3 **Activity Progress and Comments** Jul-Sep CONTRIBUTING PARTNERS CBOs PARTNER CONTRIBUTIONS FACILITATING FACTORS OF SUCCESS BARRIERS/ISSUES ENCOUNTERED PLANS TO OVERCOME BARRIERS/ISSUES UNANTICIPATED OUTCOMES (optional) **OVERALL ACTIVITY DELIVERABLES** 1,146,965 condoms were distributed **Activity Progress and Comments** Q 4 CONTRIBUTING PARTNERS PARTNER CONTRIBUTIONS FACILITATING FACTORS OF SUCCESS BARRIERS/ISSUES ENCOUNTERED PLANS TO OVERCOME BARRIERS/ISSUES UNANTICIPATED OUTCOMES (optional) **OVERALL ACTIVITY DELIVERABLES**



Strategic Issue Area: Improve Maternal, Infant and Child Health													
Goal: Improve Maternal, Infant and Child Health													
Strategy: Promote maternal, infant and child health													
Objective 3.1: Increase the percent of 2-year-olds fully immunized to	95% by December,	2020											
Indicators	Baseline	Direction of Change	Unit of Measurement	Actual Annual Measure			Annual Target	3yr/5yr Plan Target	Dat	a Source	Measure Notes		
Increase the percent of 2 year olds fully immunized.	80.4% c/y 2016	Increase	% of	90.1% c/y 2017					90%	91%	FL	Charts	
Increase the number of children enrolled in Shots by Two.	7,764 c/y 2017	Increase	# of		10,955				8,540	12,000	Activ	e Strategy	
Activity 3.1.1													
Description	Person				Status				Activity Progress Notes				
Increase the number of newborns and children less than 24 months	Senior Community Health Nurse	Decembe	er 31, 2020	On Schedule			Enrollment for 7/1/18-6/30/19: 10,955 . Shots by 2 Program discontinued as of 6/30/19						
Actions							-	-					
Description		Action	ı Status	Deliverables/Outputs of Action	Q1 (Jan-Mar)	Q2 (Apr-Jun)	Q3 (Jul-Sep)	Q4 (Oct-Dec)	Key Partn	ers/Contractor	s/Consultant	Actual Start Date	Finish/End Date
3.1.1.1 Conduct Shots-By-Two trainings to 12 community providers tha	t serve infants.	On Sc	hedule	# of trainings conducted	7	32		program discontinu ed	DOH-Browa	ard staff		January 1, 2019	December 31, 2019
3.1.1.2 Conduct Shots-By-Two in-services to 24 Pediatric Practices per	year.	On Sc	hedule	# of in-services conducted	5	0		program discontinu ed	am inu DOH-Broward staff			January 1, 2019	December 31, 2019
3.1.1.3 Maintain the participation of 8 labor and delivery hospitals in enrolling newborns in Shots-By-Two program.			hedule	# of hospitals maintained	8	8		program discontinu ed	DOH-Browa	ard staff		January 1, 2019	December 31, 2019
3.1.1.4 Conduct 8 Immunization Action Coalition Meetings.		On Schedule		# of meetings held	3	3	1		Immunizati	ion Action Coali	tion	January 1, 2019	December 31, 2019
3.1.1.5 Conduct medical assistant training 2 times per year.		On Sc	hedule	# of trainings conducted	0	1	0		Immunizati	ion Action Coali	tion	January 1, 2019	December 31, 2019

	Activity Progress and Comments							
CONTRIBUTING PARTNERS	8 delivery hospitals, Early Learning Coalition, Healthy Mothers/Healthy Babies, Immunization Action Coalition, Healthy Families Advis							
PARTNER CONTRIBUTIONS	Partners promote the Shots by 2 Program either by having consents completed or handing out palm cards/flyers informing of the pr							
	Working with DOH and community who understand the importance of vaccination. Meeting people who "know people" out in the							
FACILITATING FACTORS OF SUCCESS	works to make sure all consents are entered in a timely fashion and that postca							
BARRIERS/ISSUES ENCOUNTERED	Difficulties promoting the Shots By 2 program at daycare centers and							
PLANS TO OVERCOME BARRIERS/ISSUES	Continue to attempt to contact/reach out to these facilities to offer the program when							
UNANTICIPATED OUTCOMES (optional)	Hepatitis A outbreak							
OVERALL ACTIVITY DELIVERABLES	Shots By 2 Palm cards, flyers, post cards(vaccine reminders), consent forms. 8 labor and delivery hospitals in enrolling newborns in held during this quarter.							
	Activity Progress and Comments							
	8 delivery hospitals, Early Learning Coalition, Healthy Mothers/Healthy Babies, Immunization Action Coalition, Healthy Families Advis							
CONTRIBUTING PARTNERS	Planning Council, Department of Health							
PARTNER CONTRIBUTIONS	Partners promote the Shots by 2 Program either by having consents completed or handing out palm cards/flyers informing of the pr							
FACILITATING FACTORS OF SUCCESS	Working with DOH and community who understand the importance of vaccination. Meeting people who "know people" out in t							
	works to make sure all consents are entered in a timely fashion and that postcar							
BARRIERS/ISSUES ENCOUNTERED	Difficulties promoting the Shots By 2 program at daycare centers and pediatric practic							
PLANS TO OVERCOME BARRIERS/ISSUES	Continue to attempt to contact/reach out to these facilities(daycares/peds offices.) to offer the p							
UNANTICIPATED OUTCOMES (optional)	The Shots by 2 Program was cancelled with an end date of							
OVERALL ACTIVITY DELIVERABLES	Shots By 2 Palm cards, flyers, post cards(vaccine reminders), consent forms. 8 labor and delivery hospitals in enrolling newborns in held during this quarter.							
	Activity Progress and Comments							
CONTRIBUTING PARTNERS	8 delivery hospitals, Early Learning Coalition, Healthy Mothers/Healthy Babies, Immunization Action Coalition, Healthy Families Advis Planning Council, Department of Health							
PARTNER CONTRIBUTIONS	Partners promote the Shots by 2 Program either by having consents completed or handing out palm cards/flyers informing of the provide the providet the providet the provide the providet t							
FACILITATING FACTORS OF SUCCESS	Working with DOH and community who understand the importance of vaccination. Meeting people who "know people" out in the works to make sure all consents are entered in a timely fashion and that postca							
BARRIERS/ISSUES ENCOUNTERED	Difficulties promoting the Shots By 2 program at daycare centers and pediatric practic							
PLANS TO OVERCOME BARRIERS/ISSUES	Continue to attempt to contact/reach out to these facilities to educate on the importance of immur							
UNANTICIPATED OUTCOMES (optional)	The Shots by 2 Program was cancelled with an end date o							
OVERALL ACTIVITY DELIVERABLES	Shots By 2 Palm cards, flyers, post cards(vaccine reminders), consent forms. 8 labor and delivery hospitals in enrolling newborns in during this quarter.							
	PARTNER CONTRIBUTIONS FACILITATING FACTORS OF SUCCESS BARRIERS/ISSUES ENCOUNTERED PLANS TO OVERCOME BARRIERS/ISSUES UNANTICIPATED OUTCOMES (optional) OVERALL ACTIVITY DELIVERABLES CONTRIBUTING PARTNERS PARTNER CONTRIBUTIONS FACILITATING FACTORS OF SUCCESS BARRIERS/ISSUES ENCOUNTERED PLANS TO OVERCOME BARRIERS/ISSUES UNANTICIPATED OUTCOMES (optional) OVERALL ACTIVITY DELIVERABLES CONTRIBUTING PARTNERS PARTNER CONTRIBUTIONS FACILITATING FACTORS OF SUCCESS BARRIERS/ISSUES ENCOUNTERED PLANS TO OVERCOME BARRIERS/ISSUES UNANTICIPATED OUTCOMES (optional) OVERALL ACTIVITY DELIVERABLES PARTNER CONTRIBUTIONS FACILITATING FACTORS OF SUCCESS BARRIERS/ISSUES ENCOUNTERED PLANS TO OVERCOME BARRIERS/ISSUES UNANTICIPATED OUTCOMES (optional)							

dvisory Council, Healthy Start. Nurse Family Partnership, Broward Regional Health program's website

ne community who assists in promoting the program. Having a great DOH Team that ccards are sent out appropriately.

nd pediatric practices.

nen not working in other DOH programs.

in Shots-By-Two program. Three Immunization Action Coalition Meetings were also

dvisory Council, Healthy Start. Nurse Family Partnership, Broward Regional Health

program's website

ne community who assists in promoting the program. Having a great DOH Team that cards are sent out appropriately.

tices. Continued Hepatitis A Outreach.

program when not working in other DOH programs.

of 6/30/19

in Shots-By-Two program. Three Immunization Action Coalition Meetings were also

dvisory Council, Healthy Start. Nurse Family Partnership, Broward Regional Health

program's website

ne community who assists in promoting the program. Having a great DOH Team that ccards are sent out appropriately.

tices. Continued Hepatitis A Outreach.

nunization when not working in other DOH programs.

e of 6/30/19

s in Shots-By-Two program. One Immunization Action Coalition Meetings was held

Q4 Oct-Dec		Activity Progress and Comments
	CONTRIBUTING PARTNERS	
	PARTNER CONTRIBUTIONS	
	FACILITATING FACTORS OF SUCCESS	
	BARRIERS/ISSUES ENCOUNTERED	
	PLANS TO OVERCOME BARRIERS/ISSUES	
	UNANTICIPATED OUTCOMES (optional)	
	OVERALL ACTIVITY DELIVERABLES	

ojective 3.2: Increase the percent of children fully immunized in grades K to 96% by December, 2020											
Indicators	Baseline	Direction of Change	Unit of Measurement	Actual Annual Measure	Annual Target	3yr/5yr Plan Target	Data Source	Measure Notes			
Increase the percent of children in Kindergarten fully immunized.	95.3% c/y 2015	Increase	% of	95.3% (2017)	95.80%	96%	DOH Broward				

					Activity 3.2.1									
Person Responsible	Anticipated Completion Date	tion Date Status		Activity Progress Notes										
nool Health ogram nnager	December 31, 2020	On Schedule			The School Health Program: 1) Partnered with the School Board of Broward County's Headstart Department to provide immunizations at two enrollment sites (Westside Park Recreation Center and School District's North Area Office) on May 14th. The pilot was not successful as the children at the events were 2-4 year olds and did not need shots. 2) Did look-ups in FL SHOTS for Headstart students who will be enrolling in K at 59 elementary schools in August and printed and delivered 326 Immunization Certificates (680) to the school IMTs.									
	Action Status	Deliverables/Outputs of Action	Q1 (Jan-Mar)	Q2 (Apr-Jun)	Q3 (Jul-Sep)	Q4 (Oct-Dec)	Key Partners/Contractors/Consultant	Actual Start Date	Finish/End Date					
Enrollment	Not On Schedule	# of Enrollment Round Ups	N/A	N/A	N/A		Department of Health and Broward	January 1, 2019	December 31, 2019					
3.2.1.2 Provide one Back to School Immunization POD in an underserved area for school aged children.		# of One Back to School Immunization POD	N/A	N/A	1		Department of Health	January 1, 2019	December 31, 2019					
vents.	Complete	# of Community Events Attended	0	0	15	1	Immunization Action Coalition	January 1, 2019	December 31, 2019					
no periodicitation F	ool Health gram nager Enrollment rea for school	ool Health gram nager December 31, 2020 Action Status Enrollment Not On Schedule rea for school	Responsible Image: Constraints On Schedule ool Health December 31, 2020 On Schedule nager Action Status Deliverables/Outputs of Action Enrollment Not On Schedule # of Enrollment Round Ups rea for school On Schedule # of One Back to School Immunization POD Immunization POD Immunization POD	Responsible On Schedule ool Health gram nager December 31, 2020 On Schedule Action Status Deliverables/Outputs of Action Q1 (Jan-Mar) Enrollment Not On Schedule # of Enrollment Round Ups N/A rea for school On Schedule # of One Back to School Immunization POD N/A	Responsible Image:	Responsible Image:	Action Status Deliverables/Outputs of Action Q1 (Jan-Mar) Q2 (Apr-Jun) Q3 (Jul-Sep) Q4 (Oct-Dec) Enrollment Not On Schedule # of Enrollment Round Ups N/A N/A N/A 1	Action Status Deliverables/Outputs of Action Q1 (Jan-Mar) Q2 (Apr-Jun) Q3 (Jul-Sep) Q4 (Oct-Dec) Key Partners/Contractors/Consultant Inrollment Not On Schedule # of Enrollment Round Ups N/A N/A N/A N/A Department of Health and Broward County Public Schools Inrollment On Schedule # of One Back to School N/A N/A N/A Department of Health and Broward County Public Schools	Action Status Deliverables/Outputs of Action Q1 (Jan-Mar) Q2 (Apr-Jun) Q3 (Jul-Sep) Q4 (Jul-Sep) Key Partners/Contractors/Consultant Actual Start Date Incollment Not On Schedule # of Enrollment Round Ups N/A N/A N/A Department of Health and Broward County Public Schools January 1, 2019 Incollment # of One Back to School N/A N/A 1 Department of Health January 1, 2019					

Q1		Activity Progress and Comments
Jan-Mar		
	CONTRIBUTING PARTNERS	Broward County Public Schools Headstart Program
	PARTNER CONTRIBUTIONS	
	FACILITATING FACTORS OF SUCCESS	
	BARRIERS/ISSUES ENCOUNTERED	
	PLANS TO OVERCOME BARRIERS/ISSUES	
	UNANTICIPATED OUTCOMES (optional)	
	OVERALL ACTIVITY DELIVERABLES	There were no Back to School events during this time period.
Q2 Apr-Jun		Activity Progress and Comments
	CONTRIBUTING PARTNERS	Broward County Public Schools Headstart Program
	PARTNER CONTRIBUTIONS	n/a
	FACILITATING FACTORS OF SUCCESS	n/a
	BARRIERS/ISSUES ENCOUNTERED	
	PLANS TO OVERCOME BARRIERS/ISSUES	
	UNANTICIPATED OUTCOMES (optional)	
	OVERALL ACTIVITY DELIVERABLES	There were no Back to School events during this time period. DOH- Broward Back to School POD Scheduled for August.
Q3 Jul-Sep		Activity Progress and Comments
	CONTRIBUTING PARTNERS	Broward County Public Schools, Immunization Action Coalition, Holy Cross, Vaccinate Broward (partnership of Broward Health, Memo
	PARTNER CONTRIBUTIONS	Various outlets
	FACILITATING FACTORS OF SUCCESS	Availability of the Lauderhill Mall for the POD event providing adequate space to provide immunization services to clients. Communic
	BARRIERS/ISSUES ENCOUNTERED	
	PLANS TO OVERCOME BARRIERS/ISSUES	
	UNANTICIPATED OUTCOMES (optional)	
	OVERALL ACTIVITY DELIVERABLES	5,846 vaccines given at POD at total of 1,985 received shots and 643 clients required 680s only. Broward Health, Holy Cross, and Mem
Q4 Oct-Dec		Activity Progress and Comments
	CONTRIBUTING PARTNERS	
	PARTNER CONTRIBUTIONS	
	FACILITATING FACTORS OF SUCCESS	
	BARRIERS/ISSUES ENCOUNTERED	
	PLANS TO OVERCOME BARRIERS/ISSUES	
	UNANTICIPATED OUTCOMES (optional)	
	OVERALL ACTIVITY DELIVERABLES	
-		

emorial, and Community Care Plan).
inication and collaboration between Vaccinate Broward partnership and DOH to
emorial held 5 each, back to school immunization events.

/	Activity 3.2.2												
	Description	Person Responsible	Anticipated Completion Date	Status			Activity Progress Notes						
	Work with Broward County Public School to assure K children are immunized.	School Health Program Manager	December 31, 2018					School District is scheduled to provide weekly Immunization Reports by school to DOH-School Health Program between August 2018 through November of 2018 for DOH-Nurses to do look-ups in FL SHOTS & create/send 680 Immunization Certificates to schools					
	Actions												
			Action Status	Deliverables/Outputs of Action	Q1 (Jan-Mar)	Q2 (Apr-Jun	Q3 (Jul-Sep)	Q4 (Oct-Dec)	Key Partners/Contractors/Consultant	Actual Start Date	Finish/End Date		
:	3.2.2.1 Contact 136 Elementary Schools to determine the immunization	n rate of K.	On Schedule	# of Elementary Schools Contacted	42	(136		Department of Health and Broward County Public Schools	January 1, 2019	December 31, 2019		
	3.2.2.2 Provide up to date immunization information for children with incomplete immunization information in TERMS at 136 Elementary Schools.		On Schedule	# of Elementary Schools Provided Immunization Information	38	(122		Department of Health and Broward County Public Schools	January 1, 2019	December 31, 2019		
Q1 Jan-Mar	Activity Progress and Comments												
	CONTRIBUTING PARTNERS	Broward County P	roward County Public Schools (BCPS) - Coordinated Student Health Services (CSHS) & Information & Technology (IT) Departments										
	PARTNER CONTRIBUTIONS	CSHS provided we	SHS provided weekly immunization compliance reports to DOH.										
	FACILITATING FACTORS OF SUCCESS	The look-up proce	he look-up process has assisted schools with obtaining required immunization certificates for K students and increased compliance										
	BARRIERS/ISSUES ENCOUNTERED	Once 680 Immuni	ation Certificates are delivered it	is up to school IMT to enter all data	a.								
	PLANS TO OVERCOME BARRIERS/ISSUES	DOH-Broward assi	sted School District Information N	Aanagement Technicians (IMTs) wit	h general qu	uestions a	bout immu	nizations ar	d provided FI Shots Access Request forms	and availability of be	eing able to provide		
	UNANTICIPATED OUTCOMES (optional)	Data Warehouse	echnical Issues										
	OVERALL ACTIVITY DELIVERABLES	Immunization Cer	tificates to schools and follow up		a training fo	r school Ir	formation	Manageme	ng this period. DOH-Nurses continue to do nt Technicians (IMTs). Cynthia Dawes, RN zation information for students.	-			
Q2 Apr-Jun				Activity Progress and Commen	ts								
	CONTRIBUTING PARTNERS	Broward County P	ublic Schools (BCPS) - Coordinated	d Student Health Services (CSHS) &	Information	& Techno	ology (IT) De	epartments					
	PARTNER CONTRIBUTIONS												
	FACILITATING FACTORS OF SUCCESS												
	BARRIERS/ISSUES ENCOUNTERED												
	PLANS TO OVERCOME BARRIERS/ISSUES			public elementary schools and 14 c d discussed strategies to improve in			-		ization rates and provided education and	resources to Principa	lls, administration		
	UNANTICIPATED OUTCOMES (optional)												
	OVERALL ACTIVITY DELIVERABLES												

		Broward County Community Health Improvement Plan Progress Reporting Tool 2019
Q3 Jul-Sep		Activity Progress and Comments
	CONTRIBUTING PARTNERS	Broward County Public Schools (BCPS) - Coordinated Student Health Services (CSHS) & Information & Technology (IT) Departments
	PARTNER CONTRIBUTIONS	CSHS will request K Immunization Compliance Reports by School from the District IT Department and will send information to DOH-E
	FACILITATING FACTORS OF SUCCESS	School Health Program Nurses and Staff Assistants were able to do look-ups as requested by schools in FL SHOTS for children and pri
	BARRIERS/ISSUES ENCOUNTERED	Kg rate decreased from 94.3 to 94.2. Private school rate alone was 90.9 compared to 94.7 for public schools. Once 680 Immunization
	PLANS TO OVERCOME BARRIERS/ISSUES	Increased focus on Private School K Immunization in 2019 to increase % compliance. DOH made calls to all private schools to obtain
	UNANTICIPATED OUTCOMES (optional)	Hurricane Dorian and drop in Charter school K compliance.
	OVERALL ACTIVITY DELIVERABLES	School District is scheduled to provide weekly Immunization Reports by school to DOH-School Health Program between August 2019 create/send 680 Immunization Certificates to schools.
Q4 Oct-Dec		Activity Progress and Comments
	CONTRIBUTING PARTNERS	
	PARTNER CONTRIBUTIONS	
	FACILITATING FACTORS OF SUCCESS	
	BARRIERS/ISSUES ENCOUNTERED	
	PLANS TO OVERCOME BARRIERS/ISSUES	
	UNANTICIPATED OUTCOMES (optional)	
	OVERALL ACTIVITY DELIVERABLES	

H-Broward weekly beginning August 2019.

print/deliver Immunization Certificates to Elementary Schools. DOH-Broward assists

ion Certificates are delivered it is up to school IMT to enter all data. Data Warehouse

in immunization information and provide assistance as needed. DOH-Broward assists

019 through November of 2019 for DOH-Nurses to do look-ups in FL SHOTS &

Objective 3.3: Increase the proportion of women who receive Cervical Cancer Screening by 10%													
Indicators	Baseline	Direction of Change	Unit of Measurement	Actual Annual Measure					Annual Target	3yr/5yr Plan Target	Da	a Source	Measure Note
Increase the percent of women who are screened for Cervical Cancer.	54.7% c/y 2016	Increase	% of	54.7 (2016)					64.70%	75%	DOF	l Broward	
Activity 3.3.1													
Description	Person Responsible	Anticipated Co	mpletion Date	Status						Activit	ty Progress Not	25	
Increase community awareness of the FBCCEDP through social marketing and outreach events.	FBCCEDP Program	Decembe	r 31, 2019	On Schedule									
Actions													
		Action Status		Deliverables/Outputs of Action	Q1 (Jan-Mar)	Q2 (Apr-Jun)	Q3 (Jul-Sep)	Q4 (Oct-Dec)	Key Partners/Contractors/Consultan		ors/Consultant	Actual Start Date	Finish/End D
3.3.1.1 Provide 25 FBCCEDP outreach events.		On Scl	hedule	# of outreach events	3	5	9		DOH Broward			January 1, 2019	December 31,
3.3.1.2 Wrap 20 buses with the FBCCEDP Social Marketing Campaign.				# of buses wrapped	0	0	0		DOH Browa	ard		January 1, 2019	December 31,
3.3.1.3 Place 100 interior bus cards with the FBCCEDP Social Marketing	Campaign.			# of interior bus cards	0	0	0	0 DOH Broward			January 1, 2019	December 31,	
3.3.1.4 Post 90 retail frames with the FBCCEDP Social Marketing Campa	ign.			# of retail frames	0	0	0		DOH Broward			January 1, 2019	December 31
3.3.1.5 Distribute 10,000 FBCCEDP palm cards.				# of palm cards distributed	200	270	295		DOH Broward			January 1, 2019	December 31
3.3.1.6 Run 9 full page print advertisements in culturally diverse publication	ations.			# of print advertisements	0	0	0		DOH Browa	ard		January 1, 2019	December 31
				Activity Progress and Commen									
	Raton Regional Ho Medical Center, Br	roward General Medical Center, Imperial Point Medical Center, Broward Health, Memorial Hospital, Coral Springs Women's Diagnostic Center, Esther Grossman Women's Center, Holly Cross Healthplex, Boca aton Regional Hospital, Bethesda Women's Health Center, Diagnostic Canters of America, Good Samaritan Medical Center Comprehensive Breast Cancer, JFK Medical Center, Midtown Imaging-Lake Worth, Alliance ledical Center, Broward Community and Family Health Centerboard General Medical Women's Center, Care Resource, CL Brumback Primary Care, Florida Community Health Canters, Florida Atlantic University, Dundcare Community Health, Genesis Community Health, Planned Parenthood, Women Care.											
PARTNER CONTRIBUTIONS				Screening e	•		•	•					
FACILITATING FACTORS OF SUCCESS				The partners facilitat	e in increas	ing the visi	bility of the	e program tl	nrough pror	notion			
BARRIERS/ISSUES ENCOUNTERED						Nor	ne						
PLANS TO OVERCOME BARRIERS/ISSUES		None											
UNANTICIPATED OUTCOMES (optional)						N//							
OVERALL ACTIVITY DELIVERABLES				Posting on H	oly Cross w	ebsite and	DOH websi	ite for Febru	ary event				

Q2 Apr-Jun		Activity Progress and Comments
	CONTRIBUTING PARTNERS	Broward General Medical Center, Imperial Point Medical Center, Broward Health, Memorial Hospital, Coral Springs Women's Diagne Raton Regional Hospital, Bethesda Women's Health Center, Diagnostic Canters of America, Good Samaritan Medical Center Compre Medical Center, Broward Community and Family Health Centerboard General Medical Women's Center, Care Resource, CL Brumbac Foundcare Community Health, Genesis Community Health, Planned Parenthood, Women Care.
	PARTNER CONTRIBUTIONS	Screening program promotion, client referrals, program co
	FACILITATING FACTORS OF SUCCESS	the partners have been increasing the visibility of the program th
	BARRIERS/ISSUES ENCOUNTERED	None
	PLANS TO OVERCOME BARRIERS/ISSUES	None
	UNANTICIPATED OUTCOMES (optional)	N/A
	OVERALL ACTIVITY DELIVERABLES	17 women received a PAP Screen
Q3 Jul-Sep		Activity Progress and Comments
	CONTRIBUTING PARTNERS	Broward General Medical Center, Imperial Point Medical Center, Broward Health, Memorial Hospital, Coral Springs Women's Diagno Raton Regional Hospital, Bethesda Women's Health Center, Diagnostic Canters of America, Good Samaritan Medical Center Compre Medical Center, Broward Community and Family Health Centerboard General Medical Women's Center, Care Resource, CL Brumbac
	PARTNER CONTRIBUTIONS	Screening program promotion, client referrals, program co
	FACILITATING FACTORS OF SUCCESS	the partners have been increasing the visibility of the program th
	BARRIERS/ISSUES ENCOUNTERED	None
	PLANS TO OVERCOME BARRIERS/ISSUES	None
	UNANTICIPATED OUTCOMES (optional)	N/A
	OVERALL ACTIVITY DELIVERABLES	Social Marketing activities were not conducted during this quarter.295 palm card
Q4 Oct-Dec		Activity Progress and Comments
	CONTRIBUTING PARTNERS	
	PARTNER CONTRIBUTIONS	
	FACILITATING FACTORS OF SUCCESS	
	BARRIERS/ISSUES ENCOUNTERED	
	PLANS TO OVERCOME BARRIERS/ISSUES	
	UNANTICIPATED OUTCOMES (optional)	
	OVERALL ACTIVITY DELIVERABLES	

gnostic Center, Esther Grossman Women's Center, Holly Cross Healthplex, Boca prehensive Breast Cancer, JFK Medical Center, Midtown Imaging-Lake Worth, Alliance back Primary Care, Florida Community Health Canters, Florida Atlantic University,

coordination

through promotion

gnostic Center, Esther Grossman Women's Center, Holly Cross Healthplex, Boca prehensive Breast Cancer, JFK Medical Center, Midtown Imaging-Lake Worth, Alliance back Primary Care, Florida Community Health Canters, Florida Atlantic University, coordination

through promotion

ardson FBCCEDP were distributed.

Activity 3.3.2												
Description	Person Responsible	Anticipated Completion Date	d Completion Date Status			Activity Progress Notes						
Provide Cervical Cancer Screening to Eligible Women through the FBCCEDP Program	FBCCEDP Program	December 31, 2019	On Schedule									
Actions												
		Action Status	Deliverables/Outputs of Action	Q1 (Jan-Mar)	Q2 (Apr-Jun)	Q3 (Jul-Sep)	Q4 (Oct-Dec)	Key Partners/Contractors/Consultant	Actual Start Date	Finish/End Date		
3.3.2.1 Provide 350 Pap Smears through the FBCCEDP Program.		On Schedule	# of pap smears provided	32	3	17		20 health care providers	January 1, 2019	December 31, 2019		
.3.2.2 Recruit 3 additional health care providers for the FBCCEDP Program. On Schedule		Un Schedule	# of health care providers recruited	0	0	1		FBCCEDP	January 1, 2019	December 31, 2019		

Q1 Jan-Mar		Activity Progress and Comments
	CONTRIBUTING PARTNERS	Broward General Medical Center, Imperial Point Medical Center, Broward Health, Memorial Hospital, Coral Springs Women's Diagno Raton Regional Hospital, Bethesda Women's Health Center, Diagnostic Canters of America, Good Samaritan Medical Center Compre Medical Center, Broward Community and Family Health Center Broward General Medical Women's Center, Care Resource, CL Brum Foundcare Community Health, Genesis Community Health, Planned Parenthood, Women Care, Dr. Allen
	PARTNER CONTRIBUTIONS	Screening program promotion, client referrals, program co
	FACILITATING FACTORS OF SUCCESS	the partners have been increasing the visibility of the program the
	BARRIERS/ISSUES ENCOUNTERED	None
	PLANS TO OVERCOME BARRIERS/ISSUES	None
	UNANTICIPATED OUTCOMES (optional)	N/A
	OVERALL ACTIVITY DELIVERABLES	2/9 screening event held and 21 received a mammogram and 1
Q2 Apr-Jun		Activity Progress and Comments
	CONTRIBUTING PARTNERS	Broward General Medical Center, Imperial Point Medical Center, Broward Health, Memorial Hospital, Coral Springs Women's Diagno Regional Hospital, Bethesda Women's Health Center, Diagnostic Canters of America, Good Samaritan Medical Center Comprehensiv Medical Center, Broward Community and Family Health Center Broward General Medical Women's Center, Care Resource, CL Brum Foundcare Community Health, Genesis Community Health, Planned Parenthood, Women Care, Dr. Allen
	PARTNER CONTRIBUTIONS	Screening program promotion, client referrals, program co
	FACILITATING FACTORS OF SUCCESS	the partners have been increasing the visibility of the program the
	BARRIERS/ISSUES ENCOUNTERED	None
	PLANS TO OVERCOME BARRIERS/ISSUES	None
	UNANTICIPATED OUTCOMES (optional)	N/A
	OVERALL ACTIVITY DELIVERABLES	5/4 screening event held and 21 received a mammog

gnostic Center, Esther Grossman Women's Center, Holly Cross Healthplex, Boca prehensive Breast Cancer, JFK Medical Center, Midtown Imaging-Lake Worth, Alliance umback Primary Care, Florida Community Health Canters, Florida Atlantic University,

coordination

through promotion

14 received PAPs

gnostic Center, Esther Grossman Women's Center, Holy Cross Healthplex, Boca Raton Isive Breast Cancer, JFK Medical Center, Midtown Imaging-Lake Worth, Alliance Jmback Primary Care, Florida Community Health Canters, Florida Atlantic University,

coordination

through promotion

nogram

CONTRIBUTING PARTNERS CONTRIBUTING PARTNERS CONTRIBUTING PARTNERS Medical Center, Broward Community and Family Health Center Broward General Medical Wom	aritan Medical Center Comprehensiv
Foundcare Community Health, Genesis Community Health, Planned Parenthood, Women Care,	
PARTNER CONTRIBUTIONS Screening program pro	omotion, client referrals, program co
FACILITATING FACTORS OF SUCCESS the partners have been incre	easing the visibility of the program the
BARRIERS/ISSUES ENCOUNTERED	None
PLANS TO OVERCOME BARRIERS/ISSUES	None
UNANTICIPATED OUTCOMES (optional)	N/A
OVERALL ACTIVITY DELIVERABLES 17 w	vomen received a PAP Screen
Q4 Oct-Dec Activity Progress and Comments	
CONTRIBUTING PARTNERS	
PARTNER CONTRIBUTIONS	
FACILITATING FACTORS OF SUCCESS	
BARRIERS/ISSUES ENCOUNTERED	
PLANS TO OVERCOME BARRIERS/ISSUES	
UNANTICIPATED OUTCOMES (optional)	
OVERALL ACTIVITY DELIVERABLES	

Objective 3.4: Reduce the black infant mortality rate by 1%.								
Indicators	Baseline	Direction of Change	Unit of Measurement	Actual Annual Measure				
Decrease the black infant mortality rate.	8.1	Decrease	Rate of	8.4 (2017)				
Activity 3.4.1								

Description	Person Responsible	Anticipated Completion Date	Status	
Increase breastfeeding initiation and duration.	Breastfeeding Program Manager	December 31, 2020	On Schedule	

nostic Center, Esther Grossman Women's Center, Holy Cross Healthplex, Boca Raton ive Breast Cancer, JFK Medical Center, Midtown Imaging-Lake Worth, Alliance mback Primary Care, Florida Community Health Canters, Florida Atlantic University,							
oordination							
hrough promotion							
	Annual Target	3yr/5yr Plan Target	Data Source	Measure Notes			
	7.86	6.0	FL Charts				
Activity Progress Notes							

	Description		Action Status	Deliverables/Outputs of Action	Q1 (Jan-Mar)	Q2 (Apr-Jun)	Q3 (Jul-Sep)	Q4 (Oct-Dec)	Key Partners/Contractors/Consultant	Actual Start Date	Finish/End Date
	 3.4.1.1 Distribute 6,000 breastfeeding resource guide to hospitals, pediatricians, child care centers, community partners, and new moms. 3.4.1.2 Recruit 80 businesses in zip codes with high black infant mortality, that are recognized by the breastfeeding using the "Business Case for Breastfeeding". 		On Schedule	# of resource guides distributed	0	125	4,500		Broward Breastfeeding Coalition	January 1, 2019	December 31, 201
			Complete	# of businesses that are recognized by Business Case for Breastfeeding	212	212	0		Broward Breastfeeding Coalition	January 1, 2019	December 31, 20:
	3.4.1.3 Designate 80 Child Care Facilities as Breastfeeding Friendly in ziplack infant mortality.	Complete	# of Child Care facilities who are breastfeeding friendly	102	102	0		Child Care Licensing and Enforcement, Broward County Early Learning Coalition, DOH Broward	January 1, 2019	December 31, 20	
3.	4.1.4 Three (3) hospitals will receive Baby Friendly designation. 4.1.5 Conduct five events in celebration of World Breastfeeding Day.		Not On Schedule	# of hospitals achieving Baby Friendly hospital initiative	0	0	0		Six Labor and Delivery Hospitals, DOH Broward, Memorial Healthcare Breastfeeding Taskforce	January 1, 2019	December 31, 20
3.			On Schedule	# of World Breastfeeding Day Events	0	0	3		Six Labor and Delivery Hospitals, DOH Broward, MCH Partners	January 1, 2019	December 31, 20
	4.1.6 Station a Breastfeeding Peer Counselor at one additional Labor lospital.	and Delivery	At Risk	 # of Breastfeeding Peer Counselor at Labor and Delivery Hospital 	0	0	0		Six Labor and Delivery Hospitals, DOH Broward	January 1, 2019	December 31, 20
r				Activity Progress and Commen	ts						
	CONTRIBUTING PARTNERS	Breastfeeding Coali Breastfeeding Coali		ard Health Medical Center, Memorial	Regional Ho	ospital Syste	ems, Healt	hy Mothers	Healthy Babies, Northwest Medical Cente	r, Healthy Start, Holy	y Cross. State
	PARTNER CONTRIBUTIONS	None									
	FACILITATING FACTORS OF SUCCESS	WIC staff are visitin	g businesses, childcare center	s, and physician offices throughout Br	oward Cour	nty to provi	de Breastf	eeding reso	urce guides and toolkits for Businesses and	d Daycares.	
	BARRIERS/ISSUES ENCOUNTERED				-		-		th Coral Springs. Resources to continue r to breastfeeding friendly, less hospital ince	•	
	PLANS TO OVERCOME BARRIERS/ISSUES	Follow-up with previous solicitations for WIC Peer Counselor in Hospitals meeting									
	UNANTICIPATED OUTCOMES (optional)										
	OVERALL ACTIVITY DELIVERABLES	There are 212 busir Over 18,700 breast	ere are 212 businesses in Broward that have the Business Case for Breastfeeding designation and 102 childcare centers that have the Breastfeeding Friendly designation by the Florida Breastfeeding Coalition.								

Q2 Apr-Jun		Activity Progress and Comments
	CONTRIBUTING PARTNERS	Breastfeeding Coalition of Broward County, Broward Health Medical Center, Memorial Regional Hospital Systems, Healthy Mothers H Breastfeeding Coalition.
	PARTNER CONTRIBUTIONS	None
	FACILITATING FACTORS OF SUCCESS	WIC staff are visiting businesses, childcare centers, and physician offices throughout Broward County to provide Breastfeeding resou
	BARRIERS/ISSUES ENCOUNTERED	Have not received response yet of having WIC Peer Counselors in Northwest medical Center, Plantation General, and Broward Health care centers as breastfeeding friendly are limited, staff need to focus on primary job function. Grant funding ended for baby steps to designation.
	PLANS TO OVERCOME BARRIERS/ISSUES	Follow-up with previous solicitations for WIC Peer Counselor in Hospitals meeting. Additional contact has been made with Broward
	UNANTICIPATED OUTCOMES (optional)	
	OVERALL ACTIVITY DELIVERABLES	Continued attempts to reach hospital administrators have been made to begin discussion of having peer counselors in the additiona on Saturday August 3rd. Breastfeeding celebrations will be held at each WIC location. We are attempting to secure the venue to have been made to be additional secure the venue to have been made to be additional secure the venue to have been made to be additional secure the venue to have been made to be additional secure the venue to have been made to be additional secure the venue to have been made to be additional secure the venue to have been made to be additional secure to have been made to h
Q3 Jul-Sep		Activity Progress and Comments
	CONTRIBUTING PARTNERS	Breastfeeding Coalition of Broward County, Broward Health Medical Center, Memorial Regional Hospital Systems, Healthy Mothers Breastfeeding Coalition.
	PARTNER CONTRIBUTIONS	Attendance, assistance with planning, and give-aways at events
	FACILITATING FACTORS OF SUCCESS	WIC staff are visiting businesses, childcare centers, and physician offices throughout Broward County to provide Breastfeeding resou
	BARRIERS/ISSUES ENCOUNTERED	Have not received response yet of having WIC Peer Counselors in Northwest medical Center, Plantation General, and Broward Health care centers as breastfeeding friendly are limited, staff need to focus on primary job function. Grant funding ended for baby steps to designation.
	PLANS TO OVERCOME BARRIERS/ISSUES	Follow-up with previous solicitations for WIC Peer Counselor in Hospitals meeting. Additional contact has been made with Broward
	UNANTICIPATED OUTCOMES (optional)	
	OVERALL ACTIVITY DELIVERABLES	On August 3rd at Plantation Heritage Park we held 2 events. 1) We held a Breastfeeding Walk – 245 participants attended. The even sleep prevention table, drowning prevention table, Dental table, a DJ, Prego dance, yoga and more. 2) We coordinated locally a Big 30th at Delevoe Park we celebrated Black Breastfeeding Week- 28 participants attended. We had vendors present and showed a do African American community.
Q4 Oct-Dec		Activity Progress and Comments
	CONTRIBUTING PARTNERS	
	PARTNER CONTRIBUTIONS	
	FACILITATING FACTORS OF SUCCESS	
	BARRIERS/ISSUES ENCOUNTERED	
	PLANS TO OVERCOME BARRIERS/ISSUES	
	UNANTICIPATED OUTCOMES (optional)	
	OVERALL ACTIVITY DELIVERABLES	
Activ	rity 3.4.2	

rs Healthy Babies, Northwest Medical Center, Healthy Start, Holy Cross. State

source guides and toolkits for Businesses and Daycares.

alth Coral Springs. Resources to continue recruiting additional businesses and child s to breastfeeding friendly, less hospital incentive to take steps to baby friendly

rd Health-Coral Springs and Plantation General.

nal birthing hospitals. A breastfeeding walk and Big latch-on event is being planned nave a breastfeeding recognition event on August 30th, in recognition of Black

rs Healthy Babies, Northwest Medical Center, Healthy Start, Holy Cross. State

ource guides and toolkits for Businesses and Daycares.

alth Coral Springs. Resources to continue recruiting additional businesses and child s to breastfeeding friendly, less hospital incentive to take steps to baby friendly

rd Health-Coral Springs and Plantation General.

vent had vendors that included face painting and different activities for kids, safe Big Latch on event- 75 moms latched their babies. We had a 3rd event on August documentary that was developed to increase normalcy with breastfeeding in the

	Description	Anticipated Completion Date December 31, 2019	Status				Activity Progress Notes				
	increase awareness and adoption of sale sleep practices	Health Nurse	December 51, 2015								
	Actions										
	Description		Action Status	Deliverables/Outputs of Action	Q1 (Jan-Mar)	Q2 (Apr-Jun)	Q3 (Jul-Sep)	Q4 (Oct-Dec)	Key Partners/Contractors/Consultant	Actual Start Date	Finish/End Date
	3.4.2.1 Hold 12 meetings of the Safe Sleep Coalition.		On Schedule	# of meetings held	2	3	2	7	Healthy Mothers/Healthy Babies Coalition	January 1, 2019	December 31, 2019
	3.4.2.2 Conduct 12 presentations to the Community and Community Pa Sleep.	On Schedule	# of presentations held	7	, 8	14	29	Healthy Mothers/Healthy Babies Coalition, Broward Healthy Start	January 1, 2019	December 31, 2019	
	3.4.2.3 Hold 2 trainings to hospitals to model Safe Sleep.	On Schedule	# of trainings held	15	8	13	36	Healthy Mothers/Healthy Babies Coalition, Broward Healthy Start	January 1, 2019	December 31, 2019	
	3.4.2.4 Participate in 2 baby showers that target the African American a Communities to educate them on Safe Sleep.	On Schedule	# of baby showers attended	1	. 1	0	2	Healthy Mothers/Healthy Babies Coalition, Broward Healthy Start	January 1, 2019	December 31, 2019	
	3.4.2.5 Train 400 licensed day care facilities in Broward County on Safe	On Schedule	# of licensed day care facilities trained on Safe Sleep	0	c c	0		Healthy Mothers/Healthy Babies Coalition, Broward Healthy Start Coalition, FDOH	January 1, 2019	December 31, 2019	
	3.4.2.6 Distribute 450 Graco Pack 'N Play cribs to families without a safe environment.	e sleep	On Schedule	# of Pack 'N Play's distributed	86	119	149	354	Healthy Mothers/Healthy Babies Coalition, Broward Healthy Start	January 1, 2019	December 31, 2019
Q1 Jan-Mar				Activity Progress and Commen	ts						
	CONTRIBUTING PARTNERS	Healthy Mothers/I	Healthy Babies Coalition, Urban Le	eague, Broward Healthy Start Coali	tion, Memo	rial Reginal	Hospital W	/est, Browa	rd Health, Children's Services Council, Mei	norial Reginal Hospit	tal Safe Kids
	PARTNER CONTRIBUTIONS	-	ce, Meeting Space and distributio								
	FACILITATING FACTORS OF SUCCESS	-	m the American Academy of Pedia					-	into Broward County Child Care ordinanc . Ordinance Passed. Continue distributior	-	-
	BARRIERS/ISSUES ENCOUNTERED	None									
	PLANS TO OVERCOME BARRIERS/ISSUES	None									
	UNANTICIPATED OUTCOMES (optional)	None									
	OVERALL ACTIVITY DELIVERABLES	Safe Sleep materia	ls were displayed at WIC areas, vi	tal statistics and other waiting area	is within DO	H. Materia	ls provided	at all Teen	Parent Events and Health Fairs attended I	by DOH.	

Broward County Community Health Improvement Plan Progress Reporting Tool 2019

Q2 Apr-Jun		Activity Progress and Comments								
	CONTRIBUTING PARTNERS	Healthy Mothers/Healthy Babies Coalition, Urban League, Broward Healthy Start Coalition, Memorial Reginal Hospital West, Broward								
	PARTNER CONTRIBUTIONS	Meeting Attendance, Meeting Space and distribution of materials								
	FACILITATING FACTORS OF SUCCESS	Broward County Safe Sleep Committee meets on the first Tuesday of every month. Ongoing: A requirement for Safe Sleep Practices in								
	BARRIERS/ISSUES ENCOUNTERED	Need more funding for additional cribs.								
	PLANS TO OVERCOME BARRIERS/ISSUES	Looking for sponsors.								
	UNANTICIPATED OUTCOMES (optional)	Ione								
	OVERALL ACTIVITY DELIVERABLES	Safe Sleep materials were displayed at WIC areas, vital statistics and other waiting areas within DOH. Materials provided at all Teen F be shared with all Partners during meetings. Safe Sleep trainings for community partners: Avanti, KID, Healthy Start and HMHB's new safe sleep. Kinship Conference: Safe Sleep education was given.								
Q3 Jul-Sep		Activity Progress and Comments								
	CONTRIBUTING PARTNERS	Healthy Mothers/Healthy Babies Coalition, Urban League, Broward Healthy Start Coalition, Department of Health, Memorial Reginal								
	PARTNER CONTRIBUTIONS	Meeting Attendance, Meeting Space and distribution of materials								
	FACILITATING FACTORS OF SUCCESS	Safe Sleep brochure, poster, and video was placed in the final stages for the Pediatric Associates grant. Once completed and finalized								
	BARRIERS/ISSUES ENCOUNTERED	There was an increase need of cribs with about ~30-50 being distributed weekly. Due to there being a cut for the Cribs for Kids Coord								
	PLANS TO OVERCOME BARRIERS/ISSUES	Looking for sponsors, and additional partners in the community. Also, created an internship program, that helped with presentations								
	UNANTICIPATED OUTCOMES (optional)	None								
	OVERALL ACTIVITY DELIVERABLES	Joe Dimaggio Safe Kids agreed to have safe sleep education added to their car seat technician weekly course. Safe Sleep trainings we Medical Center, Handy INC, SOS children's Villages Florida, WIC, Childrens Harbor, Broward Children's Center, Community Based Con Trainings were conducted almost every week with a total of 43 attendees for this quarter. Safe Sleep materials were shared with all Safe Sleep Program funded by the CSC is transitioning to the Broward Healthy Start Coalition as the lead agency effective 10/1/2019.								
Q4 Oct-Dec		Activity Progress and Comments								
	CONTRIBUTING PARTNERS									
	PARTNER CONTRIBUTIONS									
	FACILITATING FACTORS OF SUCCESS									
	BARRIERS/ISSUES ENCOUNTERED									
	PLANS TO OVERCOME BARRIERS/ISSUES									
	UNANTICIPATED OUTCOMES (optional)									
	OVERALL ACTIVITY DELIVERABLES									

ard Health, Children's Services Council, Memorial Reginal Hospital Safe Kids

s into Broward County Child Care ordinance that regulates child care licensing. Free

n Parent Events and Health Fairs attended by DOH. Safe sleep materials continue to ew staff members. Saferby4 Event in Margate June 8th, had a table for education on

al Hospital West, Broward Health, Children's Services Council, Memorial Reginal

ed it will be shown in all Pediatric Associates in Broward County, and safe sleep ordinator position, the program only had a Program Manager managing the ons in the community, research on additional safe sleep efforts that should be

were given to the staff members of: HMHB Healthy Families, Broward Health connections, Broward Healthy Regional Planning Council and The SOURCE. Parent all partners during meetings, and they were also delivered to their organizations. The 19.

Activity 3.4.3										
Description	Person Responsible	Anticipated Completion Date	Status					Activity Progress Not	es	
Ensure that the black infant mortality is interwoven throughout all Maternal Child Health System through its Active Subcommittee's powered by the Broward Healthy Start Coalition.	Broward Healthy Start Coalition (BHSC) Ronik-Radlauer									
Actions										
Description		Action Status	Deliverables/Outputs of Action	Q1 (Jan-Mar)	Q2 (Apr-Jun)	Q3 (Jul-Sep)	Q4 (Oct-Dec)	Key Partners/Contractors/Consultant	Actual Start Date	Finish/End Date
3.4.3.1 Hold 6 Fetal Infant Mortality Case Review Team meetings		On Schedule	# of meetings held	1	2	1		Healthy Start Coalition, Healthy Mothers/Healthy Babies Coalition	January 1, 2019	December 31, 201
3.4.3.1 Publish Fetal Infant Mortality annual report that includes the provided by the Fetal Infant Mortality Case Review Team committee Mortality Review Community Action Group			# annual report published	N/A	1	N/A		Healthy Start Coalition, Healthy Mothers/Healthy Babies Coalition	January 1, 2019	December 31, 201
Toolkit and educational material around Prematurity Awareness. Mat Low Dose Aspirin, 17P, LARC, Screening of STDs, Discourages C -Sectio	3.2 Healthy Babies are Worth the Wait(TM) Advisory developed Prematurity lkit and educational material around Prematurity Awareness. Materials promote Dose Aspirin, 17P, LARC, Screening of STDs, Discourages C -Sections, Promotes astfeeding. Materials will be distributed to another 20 medical providers		# of toolkits provided	5	5	10		Healthy Start Coalition, Healthy Mothers/Healthy Babies Coalition, March of Dimes	January 1, 2019	December 31, 201
3.4.3.3 Hold 6 Fetal Infant Mortality Community Action group meeting	gs.	On Schedule	# of meetings held	2	2	2		Healthy Start Coalition, Ronik-Radluer, Healthy Mothers Healthy Babies	January 1, 2019	December 31, 201
3.4.3.4 Conduct 2 Showers2Empower to educate residents, May ever attendance, October event for Haitian community will have 75 in atten provide education on Prematurity, LARC, 17P, Toxic Stress, STDs,			# of Showers2Empower conducted	N/A	1	1		Healthy Start Coalition, Urban League, Healthy Mothers Healthy Babies	January 1, 2019	December 31, 201
r			Activity Progress and Commen	ts						
CONTRIBUTING PARTNERS	Broward Healthy	Start Coalition, Healthy Mothers H	lealthy Babies, Ronik-Radlauer, FD	OH, Urban Le	eague, Mer	norial, Bro	ward Health	h, March of Dimes		
PARTNER CONTRIBUTIONS	Case Review Tean	n (comprised of Nurses, Doctors,	HMHB, DOH, BSO CPIS, Healthy Sta	art) volunte	er their tim	e to reviev	v fetal/infar	nt deaths, there were some educational s	trategies identified to	o put in place at CEE
FACILITATING FACTORS OF SUCCESS	Dedicated staff re	sources for the facilitation of CRT	and CAG, Dedicated Champions ma	aking linkage	es with gras	sroots (Ze	ta sorority a	and Commissioners/Churches in West Par	k)	
BARRIERS/ISSUES ENCOUNTERED	New FIMR data sy	rstem, Same Trend Data,								
PLANS TO OVERCOME BARRIERS/ISSUES	Examine what oth	ner data could be collected throug	h FIMR, what other partners to bri	ng to the ta	ble.					
UNANTICIPATED OUTCOMES (optional)										
OVERALL ACTIVITY DELIVERABLES	On target, with C	ase Reviews, Active Maternal Chi	ld Health System Committees takin	g racial disp	arity, prem	aturity, m	aternal hea	alth and infant health		

		Broward County Community Health Improvement Plan Progress Reporting Tool 2019
Q2 Apr-Jun		Activity Progress and Comments
	CONTRIBUTING PARTNERS	Broward Healthy Start Coalition, Healthy Mothers Healthy Babies, Ronik-Radlauer, FDOH, Urban League, Memorial, Broward Health
	PARTNER CONTRIBUTIONS	Case Review Team (comprised of Nurses, Doctors, HMHB, DOH, BSO CPIS, Healthy Start) volunteer their time to review fetal/infan
	FACILITATING FACTORS OF SUCCESS	Dedicated staff resources for the facilitation of CRT and CAG, Dedicated Champions making linkages with grassroots (Zeta sorority a
	BARRIERS/ISSUES ENCOUNTERED	New FIMR data system, Same Trend Data,
	PLANS TO OVERCOME BARRIERS/ISSUES	Examine what other data could be collected through FIMR, what other partners to bring to the table.
	UNANTICIPATED OUTCOMES (optional)	
	OVERALL ACTIVITY DELIVERABLES	On target, with Case Reviews, Active Maternal Child Health System Committees tackling racial disparity, All Healthy Sta
Q3 Jul-Sep		Activity Progress and Comments
	CONTRIBUTING PARTNERS	Broward Healthy Start Coalition, Ronik-Radlauer, FDOH, Urban League, Memorial, Broward Health, March of Dimes
	PARTNER CONTRIBUTIONS	Case Review Team (comprised of Nurses, Doctors, DOH, BSO CPIS, Healthy Start) volunteer their time to review fetal/infant deaths
	FACILITATING FACTORS OF SUCCESS	Dedicated staff resources for the facilitation of CRT and CAG, Dedicated Champions making linkages with grassroots (Zeta sorority a
	BARRIERS/ISSUES ENCOUNTERED	Healthy Start ended contractual relationship with HMHB and brought FIMR Manager in-house. We experienced some challenges w This impacted some continuity but it's being addressed with new FIMR manager.
	PLANS TO OVERCOME BARRIERS/ISSUES	Examine what other data could be collected through FIMR, what other partners to bring to the table.
	UNANTICIPATED OUTCOMES (optional)	
	OVERALL ACTIVITY DELIVERABLES	On target, with Case Reviews, Active Maternal Child Health System Committees tackling racial disparity, All Healthy Start staff train
Q4 Oct-Dec		Activity Progress and Comments
	CONTRIBUTING PARTNERS	
	PARTNER CONTRIBUTIONS	
	FACILITATING FACTORS OF SUCCESS	
	BARRIERS/ISSUES ENCOUNTERED	
	PLANS TO OVERCOME BARRIERS/ISSUES	
	UNANTICIPATED OUTCOMES (optional)	
	OVERALL ACTIVITY DELIVERABLES	

alth, March of Dimes

fant deaths, there were some educational strategies identified to put in place at CEB y and Commissioners/Churches in West Park)

Start staff trained in Health Equity.

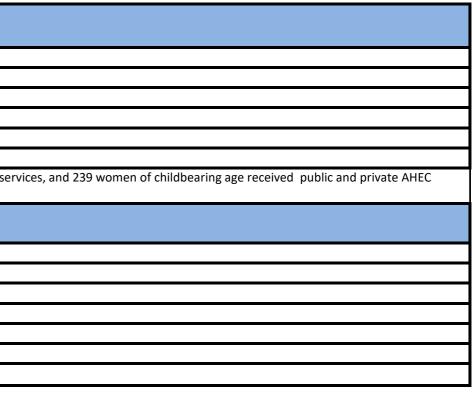
aths, there were some educational strategies identified to put in place at CEB y and Commissioners/Churches in West Park)

s with lack of data and process information transfer from previous subcontractor.

rained in Health Equity.

	Activity 3.4.4			· ·		-	•				
	Description	Person Responsible	Anticipated Completion Date	Status					Activity Progress Note	5	
	Decrease smoking among pregnant women.	Tobacco Prevention Program Manager	December, 2020				to the ge	eneral com	OH-Broward continuously promotes Toba nunity which includes pregnant women a four Way program features free tobacco o person group quit coaching to decrea	nd women of child be essation through ph	earing age. Tobacco
	Description		Action Status	Deliverables/Outputs of Action	Q1 (Jan-Mar)	Q2 (Apr-Jun)	Q3 (Jul-Sep)	Q4 (Oct-Dec)	Key Partners/Contractors/Consultant	Actual Start Date	Finish/End Date
	3.4.4.1 Provide smoking cessation services to 100 pregnant women.		On Schedule	# of pregnant women served	4	9	7		Broward Healthy Start Coalition	January 1, 2019	December 31, 2019
	3.4.4.2 Provide smoking cessation classes to 40 women of childbearing	age.	On Schedule	# of women of childbearing age served	178	242	239		Area Health Education Center	January 1, 2019	December 31, 2019
Q1 Jan-Mar	Activity Progress and Comments										
	CONTRIBUTING PARTNERS	Broward Healthy S	tart Coalition								
	PARTNER CONTRIBUTIONS	AHEC									
	FACILITATING FACTORS OF SUCCESS		t Management Data System								
	BARRIERS/ISSUES ENCOUNTERED	Currently Data is a	vailable per FY for AHEC class data	a.							
	PLANS TO OVERCOME BARRIERS/ISSUES	None									
	UNANTICIPATED OUTCOMES (optional)	None									
	OVERALL ACTIVITY DELIVERABLES	From January 2019 smoking cessation		gnant participants in public and priv	vate prograr	ns for AHE	C smoking	cessation se	rvices, and 178 women of childbearing ag	e received public an	d private AHEC
Q2 Apr-Jun				Activity Progress and Commen	ts						
	CONTRIBUTING PARTNERS	Broward Healthy S	tart Coalition								
	PARTNER CONTRIBUTIONS	AHEC									
	FACILITATING FACTORS OF SUCCESS	Utilization of Clien	t Management Data System								
	BARRIERS/ISSUES ENCOUNTERED	Currently Data is a	vailable per FY for AHEC class data	а.							
	PLANS TO OVERCOME BARRIERS/ISSUES	None									
	UNANTICIPATED OUTCOMES (optional)	None									
	OVERALL ACTIVITY DELIVERABLES	From April 2019	une 2019 There were 9 pregnant	participants in public and private p	rograms for	AHEC smo	king cessat	tion service	s, and 242 women of childbearing age reco	eived public and priv	ate AHEC smoking

		Broward County Community Health Improvement Plan Progress Reporting Tool 2019								
Q3 Jul-Sep		Activity Progress and Comments								
	CONTRIBUTING PARTNERS	Broward Healthy Start Coalition								
	PARTNER CONTRIBUTIONS	AHEC								
	FACILITATING FACTORS OF SUCCESS	Utilization of Client Management Data System								
	BARRIERS/ISSUES ENCOUNTERED	Currently Data is available per FY for AHEC class data.								
	PLANS TO OVERCOME BARRIERS/ISSUES	None								
	UNANTICIPATED OUTCOMES (optional)	None								
	OVERALL ACTIVITY DELIVERABLES	From July 2019 - September 2019 There were 7 pregnant participants in public and private programs for AHEC smoking cessation ser smoking cessation services.								
Q4 Oct-Dec		Activity Progress and Comments								
	CONTRIBUTING PARTNERS									
	PARTNER CONTRIBUTIONS									
	FACILITATING FACTORS OF SUCCESS									
	BARRIERS/ISSUES ENCOUNTERED									
	PLANS TO OVERCOME BARRIERS/ISSUES									
	UNANTICIPATED OUTCOMES (optional)									
	OVERALL ACTIVITY DELIVERABLES									



A	ctivity 3.4.5											
	Description	Person Responsible	Anticipated Completion Date	Status			Activity Progress Notes					
	crease awareness and utilization of long acting reversible ontraceptives (LARCs)	Nursing Director	December 31, 2019									
A	ctions		_		_				_	_		
	Description		Action Status	Deliverables/Outputs of Action	Q1 (Jan-Mar)	Q2 (Apr-Jun)	Q3 (Jul-Sep)	Q4 (Oct-Dec)	Key Partners/Contractors/Consultant	Actual Start Date	Finish/End Date	
	4.5.1. Train one additional DOH Broward Family Planning provider on ARC.	Complete	# of DOH Broward Family Planning providers trained on LARC	1		n/a		DOH Broward	January 1, 2019	December 31, 2019		
	4.5.2 Increase the percentage of DOH Broward Family Planning clients o 20%.	On Schedule	% o Family Planning clients who adopt LARC	22%	25.40%	TBD		DOH Broward	January 1, 2019	December 31, 2019		
	4.5.3 Distribute 5000 pamphlets Promoting LARC Family Planning Servivents.	On Schedule	# of pamphlets distributed	100	200	2,500		Community Partners	January 1, 2019	December 31, 2019		
3.	.4.5.4 Conduct three presentations to the Teen Parent Alliance on LAR	On Schedule	# of presentations	0	1	1		Teen Parent Alliance	January 1, 2019	December 31, 2019		
ar				Activity Progress and Commen	its				•			
	CONTRIBUTING PARTNERS	Broward County Se	chool Guidance Counselors, Teen	Parent Social Worker, DOH-Browar	rd (STD pres	entation sta	aff).					
	PARTNER CONTRIBUTIONS	00 LARC pamphlets provided to Teen Parents in the schools and FIMR										
	FACILITATING FACTORS OF SUCCESS											
	BARRIERS/ISSUES ENCOUNTERED											
	PLANS TO OVERCOME BARRIERS/ISSUES											
	UNANTICIPATED OUTCOMES (optional)											
		An additional prov partners at FIMR.	ider was trained on administering	g LARC. In addition, DOH Broward	Family Plann	ing clients	who adop	t LARC is at	22% and 100 pamphlets were distributed	to teen parents in so	hool and also	
n				Activity Progress and Commen	its							
	CONTRIBUTING PARTNERS	Broward County Se	chool Guidance Counselors, Teen	Parent Social Worker, DOH-Browar	rd (STD pres	entation sta	aff).					
	PARTNER CONTRIBUTIONS	100 LARC pamphle	ets provided to Teen Parents in th	e schools and FIMR / 200 LARC Pan	nphlets prov	ided to Ref	ugee Heal	th Coalition	to share with clients			
	FACILITATING FACTORS OF SUCCESS											
	BARRIERS/ISSUES ENCOUNTERED											
	PLANS TO OVERCOME BARRIERS/ISSUES											
	UNANTICIPATED OUTCOMES (optional)											
		100 LARC pamphle	ets provided to Teen Parents in th	e schools and FIMR / 200 LARC Pan	nphlets prov	ided to Ref	ugee Heal	th Coalition	to share with clients			

		Broward County Community Health Improvement Plan Progress Reporting Tool 2019
Q3 Jul-Sep		Activity Progress and Comments
	CONTRIBUTING PARTNERS	Broward County School Guidance Counselors, Teen Parent Social Worker, DOH-Broward (STD presentation staff).
	PARTNER CONTRIBUTIONS	2000 LARC pamphlets provided to Teen Parents Immz POD / 250 LARC Pamphlets provided to Refugee Health Coalition to share with
	FACILITATING FACTORS OF SUCCESS	none
	BARRIERS/ISSUES ENCOUNTERED	none
	PLANS TO OVERCOME BARRIERS/ISSUES	none
	UNANTICIPATED OUTCOMES (optional)	none
	OVERALL ACTIVITY DELIVERABLES	2000 LARC pamphlets provided to Teen Parents Immz POD / 250 LARC Pamphlets provided to Refugee Health Coalition to share with
Q4 Oct-Dec		Activity Progress and Comments
	CONTRIBUTING PARTNERS	
	PARTNER CONTRIBUTIONS	
	FACILITATING FACTORS OF SUCCESS	
	BARRIERS/ISSUES ENCOUNTERED	
	PLANS TO OVERCOME BARRIERS/ISSUES	
	UNANTICIPATED OUTCOMES (optional)	
	OVERALL ACTIVITY DELIVERABLES	

vith clients and Family Success Center

vith clients and Family Success Center

	Activity 3.4.6										
	Description	Person Responsible	Anticipated Completion Date	Status					Activity Progress Note	25	
	Increase percent of eligible population served by the WIC program.	WIC Program Manager	December 31, 2020	On Schedule	е						
	Actions		_		_					_	
	Description 3.4.6.1 Visit 135 OBGYN practices per year to promote WIC enrollment. 3.4.6.2 Visit 109 Pediatrician practices per year to promote WIC enrollment. 3.4.6.3 Visit 250 Daycares per year to promote WIC enrollment.		Action Status	Deliverables/Outputs of Action	Q1 (Jan-Mar)	Q2 (Apr-Jun)	Q3 (Jul-Sep)	Q4 (Oct-Dec)	Key Partners/Contractors/Consultant	Actual Start Date	Finish/End Date
			On Schedule	# of OBGYN practices visited to promote WIC	22	10	14		OBGYN practices and WIC	January 1, 2019	December 31, 201
			On Schedule	# of Pediatrician practices visited to promote WIC	7	14	26		Pediatricians practices and WIC	January 1, 2019	December 31, 201
			On Schedule	# of Daycares Visited to promote WIC	66	51	71		Daycares and WIC	January 1, 2019	December 31, 201
	3.4.6.4 Attend 24 health fairs to promote WIC enrollment.		Complete	# of health fairs attended	27	43	34		Community Partners and WIC	January 1, 2019	December 31, 201
	3.4.6.5 Visit 10 pregnancy testing sites to promote WIC enrollment.		On Schedule	# of pregnancy testing sites visited	1	2	3		Pregnancy Testing Centers and WIC	January 1, 2019	December 31, 201
1 Mar				Activity Progress and Commen	ts						
	CONTRIBUTING PARTNERS	OBGYN, Pediatricia	ans, Daycares, and Community Pa	rtners sponsoring health fairs. Brow	ward County	<i>'</i> .					
	PARTNER CONTRIBUTIONS	Refer clients to the	e WIC Program.								
	FACILITATING FACTORS OF SUCCESS	Community Partne	ers, OBGYNs, Pediatricians and Da	ycares provided with information t	o refer clien	ts to the W	IC Progran	n. Appropri	ate communication of plan and needs.		
	BARRIERS/ISSUES ENCOUNTERED										
	PLANS TO OVERCOME BARRIERS/ISSUES										
	UNANTICIPATED OUTCOMES (optional)										
	OVERALL ACTIVITY DELIVERABLES	Visits to OBGYN, F	Pediatricians, Daycares, pregnancy	<pre>/ testing sites are being made as no</pre>	oted above.	WIC Browa	rd is prese	ent at health	n fairs as noted above.		

Broward County Community Health Improvement Plan Progress Reporting Tool 2019

I		Activity Descress and Comments
01		Activity Progress and Comments
Q2 Apr-Jun	CONTRIBUTING PARTNERS	OBGYN, Pediatricians, Daycares, and Community Partners sponsoring health fairs. Broward County.
	PARTNER CONTRIBUTIONS	Refer clients to the WIC Program.
	FACILITATING FACTORS OF SUCCESS	Community Partners, OBGYNs, Pediatricians and Daycares provided with information to refer clients to the WIC Program.
	BARRIERS/ISSUES ENCOUNTERED	
	PLANS TO OVERCOME BARRIERS/ISSUES	
	UNANTICIPATED OUTCOMES (optional)	
	OVERALL ACTIVITY DELIVERABLES	Visits to OBGYN, Pediatricians, Daycares, pregnancy testing sites are being made as noted above. WIC Broward is present at health f and shelters.
		Activity Progress and Comments
Q3	CONTRIBUTING PARTNERS	OBGYN, Pediatricians, Daycares, and Community Partners sponsoring health fairs. Broward County.
	PARTNER CONTRIBUTIONS	Refer clients to the WIC Program.
	FACILITATING FACTORS OF SUCCESS	Community Partners, OBGYNs, Pediatricians and Daycares provided with information to refer clients to the WIC Program.
	BARRIERS/ISSUES ENCOUNTERED	Limited resources- Outreach staff attending welcome center to enroll potentially eligible clients from Bahamas. Staff shortage also re
	PLANS TO OVERCOME BARRIERS/ISSUES	Recruitment of qualified employees.
	UNANTICIPATED OUTCOMES (optional)	
	OVERALL ACTIVITY DELIVERABLES	Visits to OBGYN, Pediatricians, Daycares, pregnancy testing sites are being made as noted above. WIC Broward is present at health f shelters enrolling and providing WIC benefits to eligible clients.
Q4 Oct-Dec		Activity Progress and Comments
	CONTRIBUTING PARTNERS	
	PARTNER CONTRIBUTIONS	
	FACILITATING FACTORS OF SUCCESS	
	BARRIERS/ISSUES ENCOUNTERED	
	PLANS TO OVERCOME BARRIERS/ISSUES	
	UNANTICIPATED OUTCOMES (optional)	
	OVERALL ACTIVITY DELIVERABLES	

h fairs as noted above. WIC outreach is also making visits to schools, health centers,

o requires outreach staff to perform WIC services in WIC sites, limiting opportunities

h fairs as noted above. WIC outreach is also present at schools, health centers, and

Strategic Issue Area: Enhance Preventive Care Activities									
Goal: Increase the Healthy Weight of Adults and Children									
Strategy: Implement the Florida Healthiest Weight Workplan for Broward County									
Objective 4.1: Reduce the Proportion of Black Adults Who are Obese	e by 5%								
Indicators	Baseline	Direction of Change	Unit of Measurement	Actual Annual Measure		Annual Target	3yr/5yr Plan Target	Data Source	Measure Notes
Black adults who are overweight or obese.	74.5% c/y 2016	Decrease	% of				30.50%	BRFSS	
Black adults who consume 3 or more vegetables a day.	16% c/y 2013	Increase	% of				Vegetables >= 3 to 50%	BRFSS	
Black adults who consume 2 or more fruits a day.	42.6% c/y 2013	Increase	% of				Fruits >= 3 to 75%	BRFSS	
Description	Person Responsible	Anticipated Completion Date		Status	Activity Progress Notes				
Improve Healthy Food Consumption and Physical Activity.	Community Health Outreach Coordinator	Decembe	r 31, 2019	On Schedule					

Broward Count	y Community	y Health Im	provement Plan	Progress	Reporting	g Tool 2019
---------------	-------------	-------------	----------------	----------	-----------	-------------

Activity 4.1			_						
Description	Action Status	Deliverables/Outp uts of Action	Q1 (Jan-Mar)	Q2 (Apr-Jun)	Q3 (Jul-Sep)	Q4 (Oct-Dec)	Key Partners/Contractors/Consultant	Actual Start Date	Finish/End Date
4.1.1 Increase to 10 the number of Healthy Weight Community Champions.	Complete	# of Community Champions			7		Cities, DOH Broward	July 1, 2018	June 30, 2019
4.1.2 Host one 5k walk and run for Broward County.	On Schedule	# of 5k walk and run hosted		1			DOH Broward and Broward County	July 1, 2018	June 30, 2019
4.1.3 Link 5 Community Agencies providing Nutrition and Fitness Information and activities to the Summer Break Spots.	Complete	# of agencies linked		2	3		Nutrition and Fitness Task Force	July 1, 2018	June 30, 2019
4.1.4 Increase to 5 the number of Child Care Centers that implement best practices related to physical activity and nutrition.		# of Child Care Centers that implement best practices					DOH Broward and ECEs	July 1, 2018	June 30, 2019
4.1.5 Provide 1 presentation to Child Care Centers on best practices related to physical activity and nutrition.	On Schedule	# of presentations		1	2		DOH Broward	July 1, 2018	June 30, 2019
4.1.6 Distribute 10,000 palm cards for the Nova Southeastern University's Dr. Kiran C. Patel College of Allopathic Medicine (NSU MD), Caribbean Diaspora Healthy Nutrition Outreach Project	On Schedule	# of palm card distributed		in progress			Nutrition and Fitness Task Force	July 1, 2018	June 30, 2019
4.1.7 Hold 10 Nutrition and Fitness Task Force Meeting.	On Schedule	# of NTFT Force Meetings Held	3	3	1		Nutrition and Fitness Task Force	July 1, 2018	June 30, 2019
4.1.8 Work with 20 food establishments to provide the USDA Choose MyPlate Dietary Guidelines.		# of food establishments using MyPlate					Healthy Mothers/Healthy Babies Coalition	July 1, 2018	June 30, 2019
4.1.9 Host 3 training sessions at Broward County Public Schools on nutrition to school cafeteria staff.	Complete	# of training sessions held	12	5			Broward County Public Schools, UF Family Nutrition Program	July 1, 2018	June 30, 2019
4.1.10 13 Municipalities will provide access in low income communities to improve food access.	On Schedule	# of municipalities providing access	8				Nutrition and Fitness Task Force, Urban Health Partnership	July 1, 2018	June 30, 2019
4.1.11 Conduct 288 nutrition classes to minority eligible groups of Women of Childbearing age.		# of nutrition classes held					Healthy Mothers/Healthy Babies Coalition	July 1, 2018	June 30, 2019
4.1.12 Facilitate individual or group meeting with a minimum of five corner stores to educate on best practices related to improving the accessibility and affordability of heathy foods in the areas experiencing low access to fresh and healthy foods.		# of meetings facilitated					FHEED, Broward Regional Health Planning Council (BRHPC); DOH-Broward; Nutrition and Fitness Taskforce (NFTF); YMCA, People Access to community horticulture (PATCH); Urban market garden farmers, vouth	July 1, 2018	June 30, 2019
4.1.13 Provide 500 nutrition presentations and cooking demonstrations to low income communities		# of nutrition presentations	119	270			Broward County Extension Services and UF family Nutrition Program	July 1, 2018	June 30, 2019

		bloward county community nearth improvement han hogiess Reporting root 2015
Q1 Jan-Mar		Activity Progress and Comments
	CONTRIBUTING PARTNERS	HWC Champions (DOH-Broward). 5K Run and Walk (DOH-Broward, Broward County, 9 partner agencies). Summer Break Spot (DOH-E agencies). NFTF meetings (DOH-Broward, NFTF agencies).
	PARTNER CONTRIBUTIONS	Meeting Attendance, Meeting Space, Trainings, and Graco Pack 'N Plays.
	FACILITATING FACTORS OF SUCCESS	Community partnerships and collaboration.
	BARRIERS/ISSUES ENCOUNTERED	None
	PLANS TO OVERCOME BARRIERS/ISSUES	None
	UNANTICIPATED OUTCOMES (optional)	None
	OVERALL ACTIVITY DELIVERABLES	UF IFAS FNP completed a 3 series Smarter Lunchroom training to 11 cafeteria managers, including 3 WITS chefs and their Regional Di Jan 2019; partnered with Lauderdale Manors food pantry and assisted in a family food distribution in April 2019. UF IFAS FNP partne education and supporting food access throughout the county. UF IFAS FNP has done 119 lessons and 104 cooking demos. Run and W changed, willingness to devote staff time to project).
Q2 Apr-Jun		Activity Progress and Comments
	CONTRIBUTING PARTNERS	HWC Champions (DOH-Broward). 5K Run and Walk (DOH-Broward, Broward County, 9 partner agencies). Summer Break Spot (DOH-B agencies). NFTF meetings (DOH-Broward, NFTF agencies).
	PARTNER CONTRIBUTIONS	Sharing resources and information of events and projects.
	FACILITATING FACTORS OF SUCCESS	Community partnerships and collaboration.
	BARRIERS/ISSUES ENCOUNTERED	None
	PLANS TO OVERCOME BARRIERS/ISSUES	n/a
	UNANTICIPATED OUTCOMES (optional)	
	OVERALL ACTIVITY DELIVERABLES	JUNE Summer BreakSpot Nutrition and Fitness Activities: Provided at (8) BreakSpot locations; Art House, CW Thomas, PJ Meli, Colleg Plnes; JUNE Community Partners Include: FLIPANY, MEMORIAL HOSPITAL; In JULY & AUGUST community partners include: FLIPANY, BSO COMMUNITY OUTREACH. NOVA's Caribbean Diaspora Healthy Nutrition Outreach Project did primarily a social media push with

H-Broward, NFTF agencies). Caribbean Diaspora Project (DOH-Broward, NFTF

I Director. UF IFAS FNP leveraged emergency food assistance in Hollywood in tners with 8 local food pantries and Feeding South Florida for nutrition I Walk (Teamwork of partner agencies, flexibility to find resources when plans

H-Broward, NFTF agencies). Caribbean Diaspora Project (DOH-Broward, NFTF

lege Gardens, Everglades Heights, Meyers Estates, Park Ridge Court, Tallman NY, MEMORIAL HOSPITAL, IFAS/UF, KAISER UNIVERSITY DIETETIC INTERNS, vith a reach of over 100,000 people and has begun printing materails in June.

-		broward county community nearth improvement rian progress Reporting root 2019
Q3 Jul-Sep		Activity Progress and Comments
	CONTRIBUTING PARTNERS	HWC Champions (DOH-Broward). 5K Run and Walk (DOH-Broward, Broward County, 9 partner agencies). Summer Break Spot (DOH- agencies). NFTF meetings (DOH-Broward, NFTF agencies).
	PARTNER CONTRIBUTIONS	Sharing resources and information of events and projects.
	FACILITATING FACTORS OF SUCCESS	Community partnerships and collaboration.
	BARRIERS/ISSUES ENCOUNTERED	
	PLANS TO OVERCOME BARRIERS/ISSUES	
	UNANTICIPATED OUTCOMES (optional)	
	OVERALL ACTIVITY DELIVERABLES	
Q4 Oct-Dec		Activity Progress and Comments
	CONTRIBUTING PARTNERS	
	PARTNER CONTRIBUTIONS	
	FACILITATING FACTORS OF SUCCESS	
	BARRIERS/ISSUES ENCOUNTERED	
	PLANS TO OVERCOME BARRIERS/ISSUES	
	UNANTICIPATED OUTCOMES (optional)	
	OVERALL ACTIVITY DELIVERABLES	

H-Broward, NFTF agencies). Caribbean Diaspora Project (DOH-Broward, NFTF