

National Public Health Performance Standards



Local Assessment Report

Florida Department of Health in Broward County April, 2016

Program Partner Organizations

American Public Health Association www.apha.org

Association of State and Territorial Health Officials www.astho.org

Centers for Disease Control and Prevention www.cdc.gov

National Association of County and City Health Officials www.naccho.org

National Association of Local Boards of Health www.nalboh.org

National Network of Public Health Institutes www.nnphi.org

Public Health Foundation www.phf.org

The findings and conclusions stemming from the use of NPHPS tools are those of the end users. They are not provided or endorsed by the Centers for Disease Control and Prevention, nor do they represent CDC's views or policies.



Table of Contents

Acknowledgements	4
Background	4
Introduction	5
Purpose	6
About the Report	6
Results	7
Overall Scores for Each Essential Public Health Service	8
Performance Scores by Essential Public Health Service for Each Model Standard	9
Performance Relative to Optimal Activity	11
Priority of Model Standards	12
Agency Contribution Scores	15
Analysis and Discussion Questions	18
Next Steps – Developing Your Action Plan	18
Monitoring and Evaluation	19
APPENDIX A: Individual Questions and Responses	20
APPENDIX B: Qualitative Assessment Data	28
APPENDIX C: Additional Resources	59



National Public Health Performance Standards

Acknowledgements

The National Public Health Performance Standards (NPHPS) was developed collaboratively by the program's national partner organizations. The NPHPS partner organizations include: Centers for Disease Control and Prevention (CDC); American Public Health Association (APHA); Association of State and Territorial Health Officials (ASTHO); National Association of County and City Health Officials (NACCHO); National Association of Local Boards of Health (NALBOH); National Network of Public Health Institutes (NNPHI); and then Public Health Foundation (PHF). We thank the staff of these organizations for their time and expertise in the support of the NPHPS.

Background

The NPHPS is a partnership effort to improve the practice of public health and the performance of public health systems. The NPHPS assessment instruments guide state and local jurisdictions in evaluating their current performance against a set of optimal standards. Through these assessments, responding sites can consider the activities of all public health system partners, thus addressing the activities of all public, private and voluntary entities that contribute to public health within the community.

The NPHPS assessments are intended to help users answer questions such as "What are the components, activities, competencies, and capacities of our public health system?" and "How well are the ten Essential Public Health Services being provided in our system?" The dialogue that occurs in the process of answering the questions in the assessment instrument can help to identify strengths and weaknesses, determine opportunities for immediate improvements, and establish priorities for long term investments for improving the public health system.

Three assessment instruments have been designed to assist state and local partners in assessing and improving their public health systems or boards of health. These instruments are the:

- State Public Health System Performance Assessment Instrument,
- Local Public Health System Performance Assessment Instrument, and
- Public Health Governing Entity Performance Assessment Instrument.

The information obtained from assessments may then be used to improve and better coordinate public health activities at state and local levels. In addition, the results gathered provide an understanding of how state and local public health systems and governing entities are performing. This information helps local, state and national partners make better and more effective policy and resource decisions to improve the nation's public health as a whole.

Introduction

The NPHPS Local Public Health System Assessment Report is designed to help health departments and public health system partners create a snapshot of where they are relative to the National Public Health Performance Standards and to progressively move toward refining and improving outcomes for performance across the public health system.

The NPHPS state, local, and governance instruments also offer opportunity and robust data to link to health departments, public health system partners and/or community-wide strategic planning processes, as well as to Public Health Accreditation Board (PHAB) standards. For example, assessment of the environment external to the public health organization is a key component of all strategic planning, and the NPHPS assessment readily provides a structured process and an evidence-base upon which key organizational decisions may be made and priorities established. The assessment may also be used as a component of community health improvement planning processes, such as Mobilizing for Action through Planning and Partnerships (MAPP) or other community-wide strategic planning efforts, including state health improvement planning and community health improvement planning. The NPHPS process also drives assessment and improvement activities that may be used to support a Health Department in meeting PHAB standards. Regardless of whether using MAPP or another health improvement process, partners should use the NPHPS results to support quality improvement.

The self-assessment is structured around the Model Standards for each of the ten Essential Public Health Services, (EPHS), hereafter referred to as the Essential Services, which were developed through a comprehensive, collaborative process involving input from national, state and local experts in public health. Altogether, for the local assessment, 30 Model Standards serve as quality indicators that are organized into the ten essential public health service areas in the instrument and address the three core functions of public health. Figure 1 below shows how the ten Essential Services align with the three Core Functions of Public Health.



Figure 1. The ten Essential Public Health Services and how they relate to the three Core Functions of Public Health.

Purpose

The primary purpose of the NPHPS Local Public Health System Assessment Report is to promote continuous improvement that will result in positive outcomes for system performance. Local health departments and their public health system partners can use the Assessment Report as a working tool to:

- Better understand current system functioning and performance;
- Identify and prioritize areas of strengths, weaknesses, and opportunities for improvement;
- Articulate the value that quality improvement initiatives will bring to the public health system;
- Develop an initial work plan with specific quality improvement strategies to achieve goals;
- Begin taking action for achieving performance and quality improvement in one or more targeted areas; and
- Re-assess the progress of improvement efforts at regular intervals.

This report is designed to facilitate communication and sharing among and within programs, partners, and organizations, based on a common understanding of how a high performing and effective public health system can operate. This shared frame of reference will help build commitment and focus for setting priorities and improving public health system performance. Outcomes for performance include delivery of all ten essential public health services at optimal levels.

About the Report

Calculating the Scores

The NPHPS assessment instruments are constructed using the ten Essential Services as a framework. Within the Local Instrument, each Essential Service includes between 2-4 Model Standards that describe the key aspects of an optimally performing public health system. Each Model Standard is followed by assessment questions that serve as measures of performance. Responses to these questions indicate how well the Model Standard - which portrays the highest level of performance or "gold standard" - is being met.

Table 1 below characterizes levels of activity for Essential Services and Model Standards. Using the responses to all of the assessment questions, a scoring process generates score for each Model Standard, Essential Service, and one overall assessment score.

Optimal Activity (76-100%)	Greater than 75% of the activity described within the question is met.
Significant Activity (51-75%)	Greater than 50%, but no more than 75% of the activity described within the question is met.
Moderate Activity (26-50%)	Greater than 25%, but no more than 50% of the activity described within the question is met.
Minimal Activity (1-25%)	Greater than zero, but no more than 25% of the activity described within the question is met.
No Activity (0%)	0% or absolutely no activity.

Table 1. Summary of Assessment Response Options

Understanding Data Limitations

There are a number of limitations to the NPHPS assessment data due to self-report, wide variations in the breadth and knowledge of participants, the variety of assessment methods used, and differences in interpretation of assessment questions. Data and resultant information should not be interpreted to reflect the capacity or performance of any single agency or organization within the public health system or used for comparisons between jurisdictions or organizations. Use of NPHPS generated data and associated recommendations are limited to guiding an overall public health infrastructure and performance improvement process for the public health system as determined by organizations involved in the assessment.

All performance scores are an average; Model Standard scores are an average of the question scores within that Model Standard, Essential Service scores are an average of the Model Standard scores within that Essential Service and the overall assessment score is the average of the Essential Service scores. The responses to the questions within the assessment are based upon processes that utilize input from diverse system participants with different experiences and perspectives. The gathering of these inputs and the development of a response for each question incorporates an element of subjectivity, which may be minimized through the use of particular assessment methods. Additionally, while certain assessment methods are recommended, processes differ among sites. The assessment methods are not fully standardized and these differences in administration of the self-assessment may introduce an element of measurement error. In addition, there are differences in knowledge about the public health system among assessment participants. This may lead to some interpretation differences and issues for some questions, potentially introducing a degree of random non-sampling error.

Presentation of results

The NPHPS has attempted to present results - through a variety of figures and tables - in a user-friendly and clear manner. For ease of use, many figures and tables use short titles to refer to Essential Services, Model Standards, and questions. If you are in doubt of these definitions, please refer to the full text in the assessment instruments.

Sites may have chosen to complete two additional questionnaires, the Priority of Model Standards Questionnaire assesses how performance of each Model Standard compares with the priority rating and the Agency Contribution Questionnaire assesses the local health department's contribution to achieving the Model Standard. Sites that submitted responses for these questionnaires will see the results included as additional components of their report.

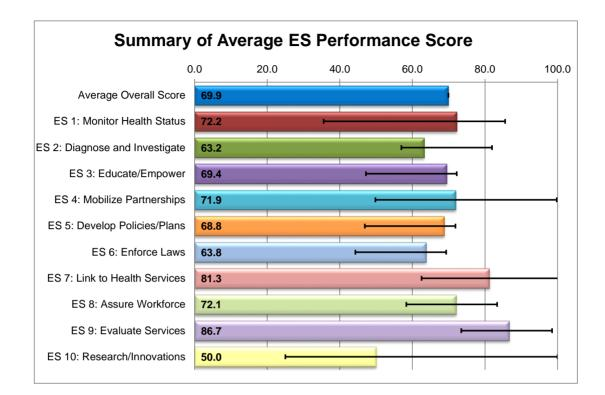
Results

Now that your assessment is completed, one of the most exciting, yet challenging opportunities is to begin to review and analyze the findings. As you recall from your assessment, the data you created now establishes the foundation upon which you may set priorities for performance improvement and identify specific quality improvement (QI) projects to support your priorities.

Based upon the responses you provided during your assessment, an average was calculated for each of the ten Essential Services. Each Essential Service score can be interpreted as the overall degree to which your public health system meets the performance standards (quality indicators) for each Essential Service. Scores can range from a minimum value of 0% (no activity is performed pursuant to the standards) to a maximum value of 100% (all activities associated with the standards are performed at optimal levels).

Figure 2 displays the average score for each Essential Service, along with an overall average assessment score across all ten Essential Services. Take a look at the overall performance scores for each Essential Service. Examination of these scores can immediately give a sense of the local public health system's greatest strengths and weaknesses. Note the black bars that identify the range of reported performance score responses within each Essential Service.

Overall Scores for Each Essential Public Health Service





Performance Scores by Essential Public Health Service for Each Model Standard

Figure 3 and Table 2 on the following pages display the average performance score for each of the Model Standards within each Essential Service. This level of analysis enables you to identify specific activities that contributed to high or low performance within each Essential Service.

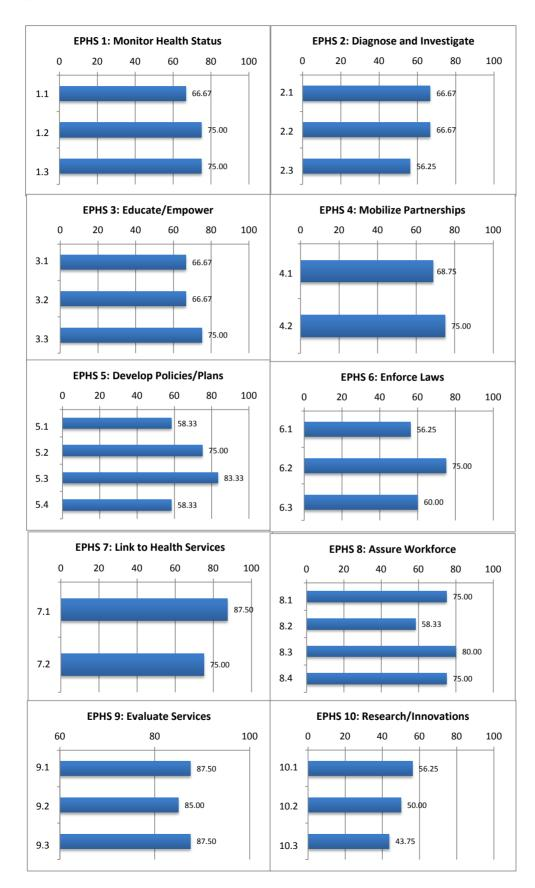


Figure 3. Performance Scores by Essential Public Health Service for Each Model Standard

In Table 2 below, each score (performance, priority, and contribution scores) at the Essential Service level is a calculated average of the respective Model Standard scores within that Essential Service. Note – The priority rating and agency contribution scores will be blank if the Priority of Model Standards Questionnaire and the Agency Contribution Questionnaire are not completed.

Table 2. Overall Performance, Priority, and Contribution Scores by Essential Public Health Service and Corresponding Model Standard

Model Standards by Essential Services	Performance Scores	Priority Rating	Agency Contribution Scores
ES 1: Monitor Health Status	72.2	9.3	91.7
1.1 Community Health Assessment	66.7	9.0	75.0
1.2 Current Technology	75.0	10.0	100.0
1.3 Registries	75.0	9.0	100.0
ES 2: Diagnose and Investigate	63.2	9.0	100.0
2.1 Identification/Surveillance	66.7	9.0	100.0
2.2 Emergency Response	66.7	9.0	100.0
2.3 Laboratories	56.3	9.0	100.0
ES 3: Educate/Empower	69.4	9.3	75.0
3.1 Health Education/Promotion	66.7	9.0	75.0
3.2 Health Communication	66.7	9.0	75.0
3.3 Risk Communication	75.0	10.0	75.0
ES 4: Mobilize Partnerships	71.9	9.0	75.0
4.1 Constituency Development	68.8	9.0	75.0
4.2 Community Partnerships	75.0	9.0	75.0
ES 5: Develop Policies/Plans	68.8	9.0	81.3
5.1 Governmental Presence	58.3	9.0	75.0
5.2 Policy Development	75.0	9.0	100.0
5.3 CHIP/Strategic Planning	83.3	9.0	75.0
5.4 Emergency Plan	58.3	9.0	75.0
ES 6: Enforce Laws	63.8	9.0	75.0
6.1 Review Laws	56.3	9.0	75.0
6.2 Improve Laws	75.0	9.0	75.0
6.3 Enforce Laws	60.0	9.0	75.0
ES 7: Link to Health Services	81.3	9.0	75.0
7.1 Personal Health Service Needs	87.5	9.0	75.0
7.2 Assure Linkage	75.0	9.0	75.0
ES 8: Assure Workforce	72.1	9.0	100.0
8.1 Workforce Assessment	75.0	9.0	100.0
8.2 Workforce Standards	58.3	9.0	100.0
8.3 Continuing Education	80.0	9.0	100.0
8.4 Leadership Development	75.0	9.0	100.0
ES 9: Evaluate Services	86.7	9.3	75.0
9.1 Evaluation of Population Health	87.5	10.0	75.0
9.2 Evaluation of Personal Health	85.0	9.0	50.0
9.3 Evaluation of LPHS	87.5	9.0	100.0
ES 10: Research/Innovations	50.0	9.3	50.0
10.1 Foster Innovation	56.3	9.0	75.0
10.2 Academic Linkages	50.0	10.0	50.0
10.3 Research Capacity	43.8	9.0	25.0
Average Overall Score	69.9	9.1	79.8
Median Score	70.7	9.0	75.0

Performance Relative to Optimal Activity

Figures 4 and 5 display the proportion of performance measures that met specified thresholds of achievement for performance standards. The five threshold levels of achievement used in scoring these measures are shown in the legend below. For example, measures receiving a composite score of 76-100% were classified as meeting performance standards at the optimal level.

Figure 4. Percentage of the system's Essential Services scores that fall within the five activity categories. This chart provides a high level snapshot of the information found in Figure 2, summarizing the composite performance measures for all 10 Essential Services.

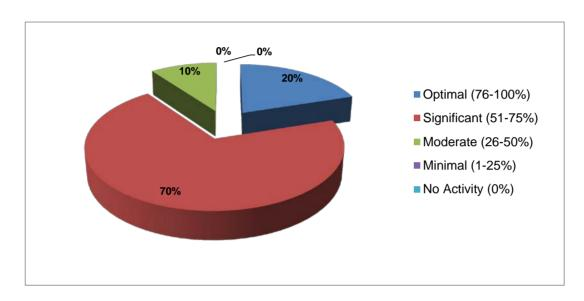
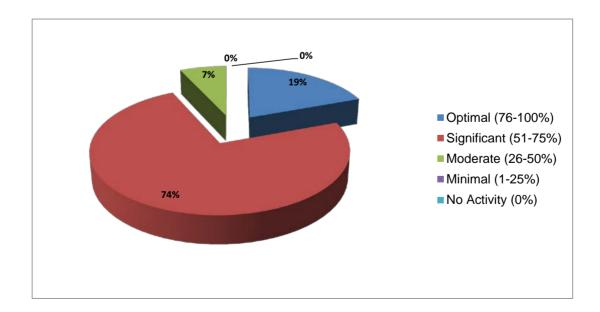


Figure 5. Percentage of the system's Model Standard scores that fall within the five activity categories. This chart provides a high level snapshot of the information found in Figure 3, summarizing the composite measures for all 30 Model Standards.



Priority of Model Standards Questionnaire Section (Optional Survey)

If you completed the Priority Survey at the time of your assessment, your results are displayed in this section for each Essential Service and each Model Standard, arrayed by the priority rating assigned to each. The four quadrants, which are based on how the performance of each Essential Service and/or Model Standard compares with the priority rating, should provide guidance in considering areas for attention and next steps for improvement.

Quadrant A	(High Priority and Low Performance) – These activities may need increased attention.
Quadrant B	(High Priority and High Performance) – These activities are being done well, and it is important to maintain efforts.
Quadrant C	(Low Priority and High Performance) – These activities are being done well, consideration may be given to reducing effort in these areas.
Quadrant D	(Low Priority and Low Performance) – These activities could be improved, but are of low priority. They may need little or no attention at this time.

Note - For additional guidance, see Figure 4: Identifying Priorities - Basic Framework in the *Local Implementation Guide*.

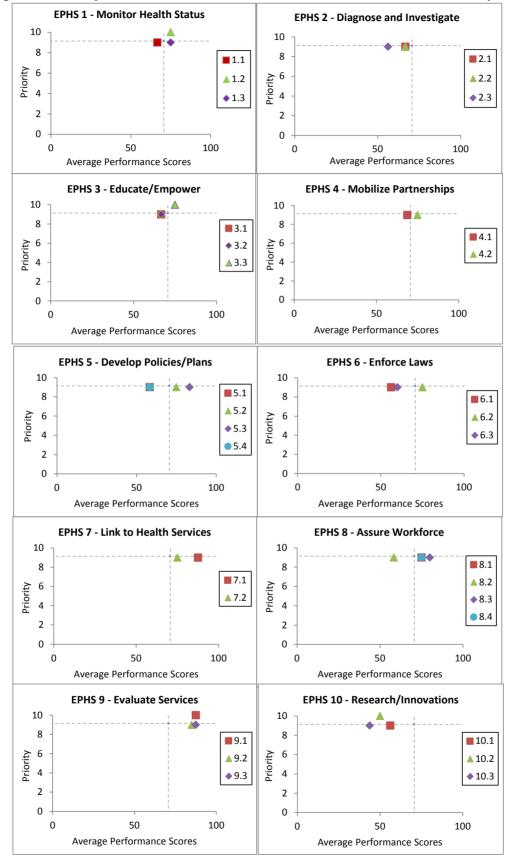


Figure 7. Summary of Essential Public Health Service Model Standard Scores and Priority Ratings

Note - Figure 7 will be blank if the Priority of Model Standards Questionnaire is not completed.

Table 3 below displays priority ratings (as rated by participants on a scale of 1-10, with 10 being the highest priority) and performance scores for Model Standards, arranged under the four quadrants. Consider the appropriateness of the match between the importance ratings and current performance scores and also reflect back on the qualitative data in the Summary Notes section to identify potential priority areas for action planning. Note – Table 3 will be blank if the Priority of Model Standards Questionnaire is not completed.

Quadrant	Model Standard	Performance Score (%)	Priority Rating
Quadrant A	10.2 Academic Linkages	50.0	10
Quadrant B	9.1 Evaluation of Population Health	87.5	10
Quadrant B	3.3 Risk Communication	75.0	10
Quadrant B	1.2 Current Technology	75.0	10
Quadrant C	9.3 Evaluation of LPHS	87.5	9
Quadrant C	9.2 Evaluation of Personal Health	85.0	9
Quadrant C	8.4 Leadership Development	75.0	9
Quadrant C	8.3 Continuing Education	80.0	9
Quadrant C	8.1 Workforce Assessment	75.0	9
Quadrant C	7.2 Assure Linkage	75.0	9
Quadrant C	7.1 Personal Health Services Needs	87.5	9
Quadrant C	6.2 Improve Laws	75.0	9
Quadrant C	5.3 CHIP/Strategic Planning	83.3	9
Quadrant C	5.2 Policy Development	75.0	9
Quadrant C	4.2 Community Partnerships	75.0	9
Quadrant C	1.3 Registries	75.0	9
Quadrant D	10.3 Research Capacity	43.8	9
Quadrant D	10.1 Foster Innovation	56.3	9
Quadrant D	8.2 Workforce Standards	58.3	9
Quadrant D	6.3 Enforce Laws	60.0	9
Quadrant D	6.1 Review Laws	56.3	9
Quadrant D	5.4 Emergency Plan	58.3	9
Quadrant D	5.1 Governmental Presence	58.3	9
Quadrant D	4.1 Constituency Development	68.8	9
Quadrant D	3.2 Health Communication	66.7	9
Quadrant D	3.1 Health Education/Promotion	66.7	9
Quadrant D	2.3 Laboratories	56.3	9
Quadrant D	2.2 Emergency Response	66.7	9
Quadrant D	2.1 Identification/Surveillance	66.7	9
Quadrant D	1.1 Community Health Assessment	66.7	9

Agency Contribution Questionnaire Section (Optional Survey)

Table 4 and Figures 8 and 9 on the following pages display Essential Service and Model Standard Scores arranged by Local Health Department (LHD) contribution, priority and performance scores. Note – Table 4 and Figures 8 and 9 will be blank if the Agency Contribution Questionnaire is not completed.

Quadrant	Model Standard	LHD Contribution (%)	Performance Score (%)
Quadrant A	8.2 Workforce Standards	100.0	58.3
Quadrant A	2.3 Laboratories	100.0	56.3
Quadrant A	2.2 Emergency Response	100.0	66.7
Quadrant A	2.1 Identification/Surveillance	100.0	66.7
Quadrant B	9.3 Evaluation of LPHS	100.0	87.5
Quadrant B	8.4 Leadership Development	100.0	75.0
Quadrant B	8.3 Continuing Education	100.0	80.0
Quadrant B	8.1 Workforce Assessment	100.0	75.0
Quadrant B	5.2 Policy Development	100.0	75.0
Quadrant B	1.3 Registries	100.0	75.0
Quadrant B	1.2 Current Technology	100.0	75.0
Quadrant C	9.2 Evaluation of Personal Health	50.0	85.0
Quadrant C	9.1 Evaluation of Population Health	75.0	87.5
Quadrant C	7.2 Assure Linkage	75.0	75.0
Quadrant C	7.1 Personal Health Services Needs	75.0	87.5
Quadrant C	6.2 Improve Laws	75.0	75.0
Quadrant C	5.3 CHIP/Strategic Planning	75.0	83.3
Quadrant C	4.2 Community Partnerships	75.0	75.0
Quadrant C	3.3 Risk Communication	75.0	75.0
Quadrant D	10.3 Research Capacity	25.0	43.8
Quadrant D	10.2 Academic Linkages	50.0	50.0
Quadrant D	10.1 Foster Innovation	75.0	56.3
Quadrant D	6.3 Enforce Laws	75.0	60.0
Quadrant D	6.1 Review Laws	75.0	56.3
Quadrant D	5.4 Emergency Plan	75.0	58.3
Quadrant D	5.1 Governmental Presence	75.0	58.3
Quadrant D	4.1 Constituency Development	75.0	68.8
Quadrant D	3.2 Health Communication	75.0	66.7
Quadrant D	3.1 Health Education/Promotion	75.0	66.7
Quadrant D	1.1 Community Health Assessment	75.0	66.7

Table 4. Summary of Contribution and Performance Scores by Model Standard

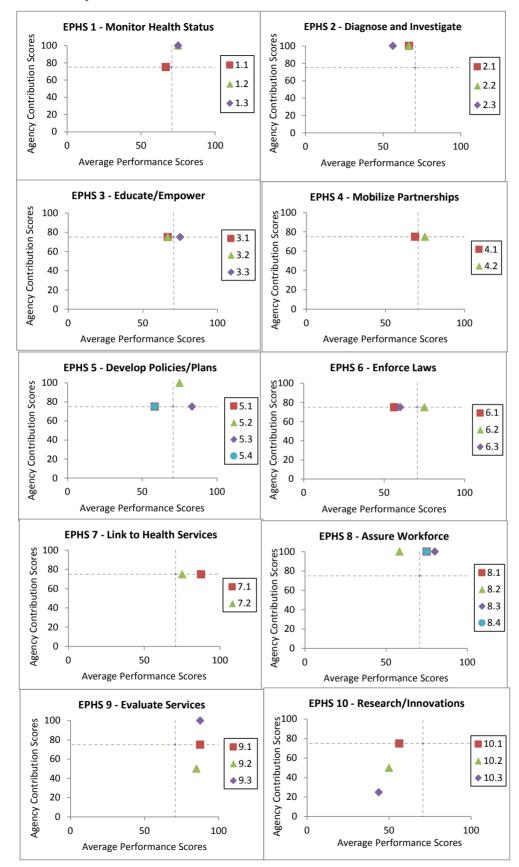


Figure 8. Summary of Essential Public Health Service Performance Scores and Contribution Ratings

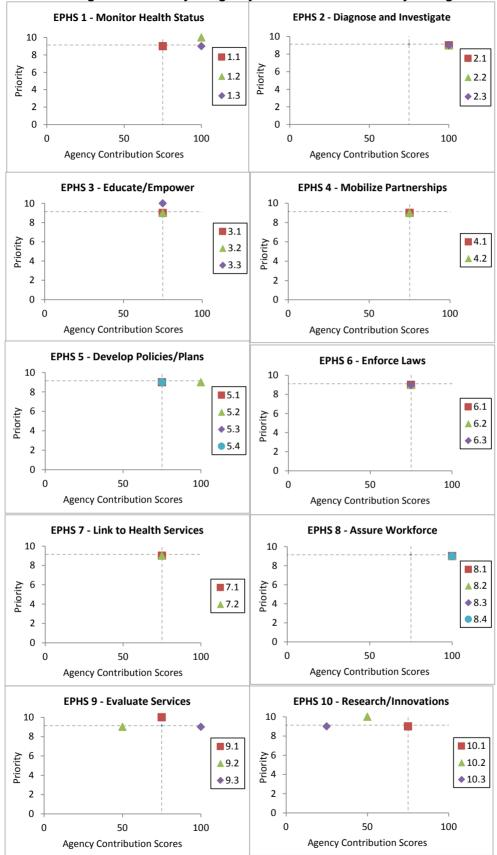


Figure 9. Summary of Agency Contribution and Priority Rating

Analysis and Discussion Questions

Having a standard way in which to analyze the data in this report is important. This process does not have to be difficult; however, drawing some initial conclusions from your data will prove invaluable as you move forward with your improvement efforts. It is crucial that participants fully discuss the performance assessment results. The bar graphs, charts, and summary information in the Results section of this report should be helpful in identifying high and low performing areas. Please refer to Appendix H of the Local Assessment Implementation Guide. This referenced set of discussion questions will to help guide you as you analyze the data found in the previous sections of this report.

Using the results in this report will help you to generate priorities for improvement, as well as possible improvement projects. Your data analysis should be an interactive process, enabling everyone to participate. Do not be overwhelmed by the potential of many possibilities for QI projects – the point is not that you have to address them all now. Consider this step as identifying possible opportunities to enhance your system performance. Keep in mind both your quantitative data (Appendix A) and the qualitative data that you collected during the assessment (Appendix B).

Next Steps

Congratulations on your participation in the local assessment process. A primary goal of the NPHPS is that data is used proactively to monitor, assess, and improve the quality of essential public health services. This report is an initial step to identifying immediate actions and activities to improve local initiatives. The results in this report may also be used to identify longer-term priorities for improvement, as well as possible improvement projects.

As noted in the Introduction of this report, NPHPS data may be used to inform a variety of organization and/or systems planning and improvement processes. Plan to use both quantitative data (Appendix A) and qualitative data (Appendix B) from the assessment to identify improvement opportunities. While there may be many potential quality improvement projects, do not be overwhelmed – the point is not that you have to address them all now. Rather, consider this step as a way to identify possible opportunities to enhance your system performance and plan to use the guidance provided in this section, along with the resources offered in Appendix C, to develop specific goals for improvement within your public health system and move from assessment and analysis toward action.

Note: Communities implementing Mobilizing for Action through Planning and Partnerships (MAPP) may refer to the MAPP guidance for considering NPHPS data along with other assessment data in the Identifying Strategic Issues phase of MAPP.

Action Planning

In any systems improvement and planning process, it is important to involve all public health system partners in determining ways to improve the quality of essential public health services provided by the system. Participation in the improvement and planning activities included in your action plan is the responsibility of all partners within the public health system.

Consider the following points as you build an Action Plan to address the priorities you have identified

• Each public health partner should be considered when approaching quality improvement for your system

• The success of your improvement activities are dependent upon the active participation and contribution of each and every member of the system

• An integral part of performance improvement is working consistently to have long-term effects

• A multi-disciplinary approach that employs measurement and analysis is key to accomplishing and sustaining improvements

You may find that using the simple acronym, 'FOCUS' is a way to help you to move from assessment and analysis to action.

F Find an opportunity for improvement using your results.

O Organize a team of public health system partners to work on the improvement. Someone in the group should be identified as the team leader. Team members should represent the appropriate organizations that can make an impact.

C Consider the current process, where simple improvements can be made and who should make the improvements.

U Understand the problem further if necessary, how and why it is occurring, and the factors that contribute to it. Once you have identified priorities, finding solutions entails delving into possible reasons, or "root causes," of the weakness or problem. Only when participants determine why performance problems (or successes!) have occurred will they be able to identify workable solutions that improve future performance. Most performance issues may be traced to well-defined system causes, such as policies, leadership, funding, incentives, information, personnel or coordination. Many QI tools are applicable. You may consider using a variety of basic QI tools such as brainstorming, 5-whys, prioritization, or cause and effect diagrams to better understand the problem (refer to Appendix C for resources).

S Select the improvement strategies to be made. Consider using a table or chart to summarize your Action Plan. Many resources are available to assist you in putting your plan on paper, but in general you'll want to include the priority selected, the goal, the improvement activities to be conducted, who will carry them out, and the timeline for completing the improvement activities. When complete, your Action Plan should contain documentation on the indicators to be used, baseline performance levels and targets to be achieved, responsibilities for carrying out improvement activities and the collection and analysis of data to monitor progress. (Additional resources may be found in Appendix C.)

Monitoring and Evaluation: Keys to Success

Monitoring your action plan is a highly proactive and continuous process that is far more than simply taking an occasional "snap-shot" that produces additional data. Evaluation, in contrast to monitoring, provides ongoing structured information that focuses on why results are or are not being met, what unintended consequences may be, or on issues of efficiency, effectiveness, and/or sustainability.

After your Action Plan is implemented, monitoring and evaluation continues to determine whether quality improvement occurred and whether the activities were effective. If the Essential Service performance does not improve within the expected time, additional evaluation must be conducted (an additional QI cycle) to determine why and how you can update your Action Plan to be more effective. The Action Plan can be adjusted as you continue to monitor and evaluate your efforts.

APPENDIX A: Individual Questions and Responses

Performance Scores

ESSENTIAL SERVICE 1: Monitor Health Status to Identify Community Health Problems		
1.1	1.1 Model Standard: Population-Based Community Health Assessment (CHA) At what level does the local public health system:	
1.1.1	Conduct regular community health assessments?	50
1.1.2	Continuously update the community health assessment with current information?	75
1.1.3	Promote the use of the community health assessment among community members and partners?	75
1.2	1.2 Model Standard: Current Technology to Manage and Communicate Population Health Data <i>At what level does the local public health system:</i>	
1.2.1	Use the best available technology and methods to display data on the public's health?	75
1.2.2	Analyze health data, including geographic information, to see where health problems exist?	75
1.2.3	Use computer software to create charts, graphs, and maps to display complex public health data (trends over time, sub-population analyses, etc.)?	75
1.3	1.3 Model Standard: Maintenance of Population Health Registries At what level does the local public health system:	
1.3.1	Collect data on specific health concerns to provide the data to population health registries in a timely manner, consistent with current standards?	75
1.3.2	Use information from population health registries in community health assessments or other analyses?	75

ESSENTIAL SERVICE 2: Diagnose and Investigate Health Problems and Health Hazards		
2.1	Model Standard: Identification and Surveillance of Health Threats At what level does the local public health system:	
2.1.1	Participate in a comprehensive surveillance system with national, state and local partners to identify, monitor, share information, and understand emerging health problems and threats?	50
2.1.2	Provide and collect timely and complete information on reportable diseases and potential disasters, emergencies and emerging threats (natural and manmade)?	75
2.1.3	Assure that the best available resources are used to support surveillance systems and activities, including information technology, communication systems, and professional expertise?	75
2.2	2.2 Model Standard: Investigation and Response to Public Health Threats and Emergencies At what level does the local public health system:	

ng, <mark>75</mark>
75
50
^{cy} 75
75
50
r 50
eds 50
75
is in 50

ESSENT	ESSENTIAL SERVICE 3: Inform, Educate, and Empower People about Health Issues		
3.1	Model Standard: Health Education and Promotion At what level does the local public health system:		
3.1.1	Provide policymakers, stakeholders, and the public with ongoing analyses of community health status and related recommendations for health promotion policies?	75	
3.1.2	Coordinate health promotion and health education activities to reach individual, interpersonal, community, and societal levels?	75	
3.1.3	Engage the community throughout the process of setting priorities, developing plans and implementing health education and health promotion activities?	50	
3.2	Model Standard: Health Communication At what level does the local public health system:		
3.2.1	Develop health communication plans for relating to media and the public and for sharing information among LPHS organizations?	75	
3.2.2	Use relationships with different media providers (e.g. print, radio, television, and the internet) to share health information, matching the message with the target audience?	50	

3.2.3	Identify and train spokespersons on public health issues?	75
3.3	Model Standard: Risk Communication At what level does the local public health system:	
3.3.1	Develop an emergency communications plan for each stage of an emergency to allow for the effective dissemination of information?	75
3.3.2	Make sure resources are available for a rapid emergency communication response?	75
3.3.3	Provide risk communication training for employees and volunteers?	75

ESSENTIAL SERVICE 4: Mobilize Community Partnerships to Identify and Solve Health Problems

4.1	Model Standard: Constituency Development At what level does the local public health system:	
4.1.1	Maintain a complete and current directory of community organizations? 50	
4.1.2	Follow an established process for identifying key constituents related to overall public health interests and particular health concerns?	
4.1.3	3 Encourage constituents to participate in activities to improve community health?	
4.1.4	Create forums for communication of public health issues?	
4.2	Model Standard: Community Partnerships At what level does the local public health system:	
4.2.1	Establish community partnerships and strategic alliances to provide a comprehensive approach to improving health in the community?	75
4.2.2	2 Establish a broad-based community health improvement committee? 75	
4.2.3	Assess how well community partnerships and strategic alliances are working to improve community health?	75

ESSENTIAL SERVICE 5: Develop Policies and Plans that Support Individual and Community Health Efforts

5.1	Model Standard: Governmental Presence at the Local Level At what level does the local public health system:	
5.1.1	Support the work of a local health department dedicated to the public health to make sure the essential public health services are provided?	
5.1.2	2 See that the local health department is accredited through the national voluntary accreditation program?	
5.1.3	Assure that the local health department has enough resources to do its part in providing essential public health services?	50
5.2	Model Standard: Public Health Policy Development At what level does the local public health system:	
5.2.1	Contribute to public health policies by engaging in activities that inform the policy development process?	100

5.2.2	Alert policymakers and the community of the possible public health impacts (both intended and unintended) from current and/or proposed policies?	75	
5.2.3	Review existing policies at least every three to five years?	75	
5.3	Model Standard: Community Health Improvement Process and Strategic Planning At what level does the local public health system:		
5.3.1	Establish a community health improvement process, with broad- based diverse participation, that uses information from both the community health assessment and the perceptions of community members?		
5.3.2	Develop strategies to achieve community health improvement objectives, including a description of organizations accountable for specific steps?		
5.3.3	Connect organizational strategic plans with the Community Health Improvement Plan?	75	
5.4	Model Standard: Plan for Public Health Emergencies At what level does the local public health system:		
5.4.1	.1 Support a workgroup to develop and maintain preparedness and response plans? 7		
5.4.2	Develop a plan that defines when it would be used, who would do what tasks, what standard operating procedures would be put in place, and what alert and evacuation protocols would be followed?		
5.4.3	Test the plan through regular drills and revise the plan as needed, at least every two years?	50	

ESSENTIAL SERVICE 6: Enforce Laws and Regulations that Protect Health and Ensure Safety

6.1	Model Standard: Review and Evaluation of Laws, Regulations, and Ordinances At what level does the local public health system:		
6.1.1	Identify public health issues that can be addressed through laws, regulations, or ordinances?		
6.1.2	Stay up-to-date with current laws, regulations, and ordinances that prevent, promote, or protect public health on the federal, state, and local levels?		
6.1.3	Review existing public health laws, regulations, and ordinances at least once 50 every five years?		
6.1.4	Have access to legal counsel for technical assistance when reviewing laws, regulations, or ordinances?	75	
6.2	Model Standard: Involvement in the Improvement of Laws, Regulations, and Ordinances At what level does the local public health system:		
6.2.1	Identify local public health issues that are inadequately addressed in existing laws, regulations, and ordinances?	75	

6.2.2	Participate in changing existing laws, regulations, and ordinances, and/or creating new laws, regulations, and ordinances to protect and promote the public health?	75
6.2.3	Provide technical assistance in drafting the language for proposed changes or new laws, regulations, and ordinances?	75
6.3	Model Standard: Enforcement of Laws, Regulations, and Ordinances At what level does the local public health system:	
6.3.1	Identify organizations that have the authority to enforce public health laws, regulations, and ordinances?	50
6.3.2	Assure that a local health department (or other governmental public health entity) has the authority to act in public health emergencies?	
6.3.3	Assure that all enforcement activities related to public health codes are done within the law?	75
6.3.4	3.4 Educate individuals and organizations about relevant laws, regulations, and ordinances?	
6.3.5	Evaluate how well local organizations comply with public health laws?	50

ESSENTIAL SERVICE 7: Link People to Needed Personal Health Services and Assure the Provision of Health Care when Otherwise Unavailable

7.1	Model Standard: Identification of Personal Health Service Needs of Populations At what level does the local public health system:	
7.1.1	Identify groups of people in the community who have trouble accessing or 75 connecting to personal health services?	
7.1.2	Identify all personal health service needs and unmet needs throughout the community?	
7.1.3	3 Defines partner roles and responsibilities to respond to the unmet needs of the community?	
7.1.4	Understand the reasons that people do not get the care they need?	100
7.2	Model Standard: Assuring the Linkage of People to Personal Health Services At what level does the local public health system:	
7.2.1	Connect (or link) people to organizations that can provide the personal health75services they may need?75	
7.2.2	Help people access personal health services, in a way that takes into account the unique needs of different populations?	75
7.2.3	3Help people sign up for public benefits that are available to them (e.g., Medicaid or medical and prescription assistance programs)?75	
7.2.4	Coordinate the delivery of personal health and social services so that everyone has access to the care they need?	75

ESSENTIAL SERVICE 8: Assure a Competent Public and Personal Health Care Workforce

8.1	Model Standard: Workforce Assessment, Planning, and Development At what level does the local public health system:		
8.1.1	Set up a process and a schedule to track the numbers and types of LPHS jobs and the knowledge, skills, and abilities that they require whether those jobs are in the public or private sector?	75	
8.1.2	2 Review the information from the workforce assessment and use it to find and 1 address gaps in the local public health workforce?		
8.1.3	Provide information from the workforce assessment to other community organizations and groups, including governing bodies and public and private agencies, for use in their organizational planning?	50	
8.2	Model Standard: Public Health Workforce Standards At what level does the local public health system:		
8.2.1	Make sure that all members of the public health workforce have the required certificates, licenses, and education needed to fulfill their job duties and meet the law?		
8.2.2	Develop and maintain job standards and position descriptions based in the core knowledge, skills, and abilities needed to provide the essential public health services?		
8.2.3	Base the hiring and performance review of members of the public health workforce in public health competencies?		
8.3	Model Standard: Life-Long Learning through Continuing Education, Training, and Mentoring At what level does the local public health system:		
8.3.1	Identify education and training needs and encourage the workforce to participate in available education and training?		
8.3.2	Provide ways for workers to develop core skills related to essential public health services?	100	
8.3.3	Develop incentives for workforce training, such as tuition reimbursement, time off for class, and pay increases?	75	
8.3.4	Create and support collaborations between organizations within the public health system for training and education?	75	
8.3.5	Continually train the public health workforce to deliver services in a cultural competent manner and understand social determinants of health?	75	
8.4	Model Standard: Public Health Leadership Development At what level does the local public health system:		
8.4.1	Provide access to formal and informal leadership development opportunities for employees at all organizational levels?	50	
8.4.2	Create a shared vision of community health and the public health system, welcoming all leaders and community members to work together?	75	
8.4.3	3 Ensure that organizations and individuals have opportunities to provide leadership in areas where they have knowledge, skills, or access to resources?		

0 4 4	Provide opportunities for the development of leaders representative of the
8.4.4	diversity within the community?

ESSENTIAL SERVICE 9: Evaluate Effectiveness, Accessibility, and Quality of Personal and Population- Based Health Services			
9.1	Model Standard: Evaluation of Population-Based Health Services At what level does the local public health system:		
9.1.1	.1 Evaluate how well population-based health services are working, including whether the goals that were set for programs were achieved?		
9.1.2	Assess whether community members, including those with a higher risk of having a health problem, are satisfied with the approaches to preventing disease, illness, and injury?		
9.1.3	Identify gaps in the provision of population-based health services?	50	
9.1.4	Use evaluation findings to improve plans and services?	100	
9.2	Model Standard: Evaluation of Personal Health Services At what level does the local public health system:		
9.2.1	Evaluate the accessibility, quality, and effectiveness of personal health services?	es? 100	
9.2.2	Compare the quality of personal health services to established guidelines?	50	
9.2.3	Measure satisfaction with personal health services?	100	
9.2.4	Use technology, like the internet or electronic health records, to improve quality of care?	75	
9.2.5	Use evaluation findings to improve services and program delivery?	100	
9.3	Model Standard: Evaluation of the Local Public Health System At what level does the local public health system:		
9.3.1	Identify all public, private, and voluntary organizations that provide essential public health services?	50	
9.3.2	Evaluate how well LPHS activities meet the needs of the community at least every five years, using guidelines that describe a model LPHS and involving all entities contributing to essential public health services?		
9.3.3	3 Assess how well the organizations in the LPHS are communicating, connecting, and coordinating services? 100		
9.3.4	Use results from the evaluation process to improve the LPHS?	100	

ESSENTIAL SERVICE 10: Research for New Insights and Innovative Solutions to Health Problems

10.1Model Standard: Fostering Innovation
At what level does the local public health system:

10.1.1	1 Provide staff with the time and resources to pilot test or conduct studies to test new solutions to public health problems and see how well they actually work?		
10.1.2	Suggest ideas about what currently needs to be studied in public health to organizations that do research?	75	
10.1.3	³ Keep up with information from other agencies and organizations at the local, state, and national levels about current best practices in public health?		
10.1.4	.4 Encourage community participation in research, including deciding what will be studied, conducting research, and in sharing results?		
10.2	Model Standard: Linkage with Institutions of Higher Learning and/or Research At what level does the local public health system:		
10.2.1	Develop relationships with colleges, universities, or other research organizations, with a free flow of information, to create formal and informal arrangements to work together?		
10.2.2	ther with colleges, universities, or other research organizations to do public alth research, including community-based participatory research?		
10.2.3	Encourage colleges, universities, and other research organizations to work together with LPHS organizations to develop projects, including field training and continuing education?	50	
10.3	Model Standard: Capacity to Initiate or Participate in Research At what level does the local public health system:		
10.3.1	Collaborate with researchers who offer the knowledge and skills to design and conduct health-related studies?	25	
10.3.2	Support research with the necessary infrastructure and resources, including facilities, equipment, databases, information technology, funding, and other resources?		
10.3.3	Share findings with public health colleagues and the community broadly, through journals, websites, community meetings, etc?	ne community broadly, through 25	
10.3.4	.4 Evaluate public health systems research efforts throughout all stages of work from planning to impact on local public health practice?		

APPENDIX B: Qualitative Assessment Data

Summary Notes

ESSENTIAL SERVICE 1: Monitor Health Status to Identify Community Health Problems			
STRENGTHS	WEAKNESSES	OPPORTUNITIES FOR IMMEDIATE IMPROVEMENT / PARTNERSHIPS	PRIORITIES OR LONGER TERM IMPROVEMENT OPPORTUNITIES
1.1	Model Standard: P	opulation-Based Community He	alth Assessment (CHA)

1.2	Model Standard: Current Technology to Manage and Communicate Population Health Data		

1.3	Model Standard: Maintenance of Population Health Registries		

ESSENTIAL SERVICE 2: Diagnose and Investigate Health Problems and Health Hazards			
STRENGTHS	WEAKNESSES	OPPORTUNITIES FOR IMMEDIATE IMPROVEMENT / PARTNERSHIPS	PRIORITIES OR LONGER TERM IMPROVEMENT OPPORTUNITIES
2.1	Model Standard	d: Identification and Surveillanc	e of Health Threats

2.2	Model Standard: Investigation and Response to Public Health Threats and Emergencies		

2.3	Model Standard: Laboratory Support for Investigation of Health Threats		

ESSENTIAL SERVICE 3: Inform, Educate, and Empower People about Health Issues			
STRENGTHS	WEAKNESSES	OPPORTUNITIES FOR IMMEDIATE IMPROVEMENT / PARTNERSHIPS	PRIORITIES OR LONGER TERM IMPROVEMENT OPPORTUNITIES
3.1	Model S	Standard: Health Education and	I Promotion

3.2	Model Standard: Health Communication		

3.3	Model Standard: Risk Communication		

ESSENTIAL SERVICE 4: Mobilize Community Partnerships to Identify and Solve Health Problems			
STRENGTHS	WEAKNESSES	OPPORTUNITIES FOR IMMEDIATE IMPROVEMENT / PARTNERSHIPS	PRIORITIES OR LONGER TERM IMPROVEMENT OPPORTUNITIES
4.1	Mod	el Standard: Constituency Deve	lopment

4.2	Model Standard: Community Partnerships		

ESSENTIAL SERVICE 5: Develop Policies and Plans that Support Individual and Community Health Efforts			
STRENGTHS	WEAKNESSES	OPPORTUNITIES FOR IMMEDIATE IMPROVEMENT / PARTNERSHIPS	PRIORITIES OR LONGER TERM IMPROVEMENT OPPORTUNITIES
5.1	Model Stand	ard: Governmental Presence a	t the Local Level

5.2	Model Standard: Public Health Policy Development		

5.3	Model Standard: Community Health Improvement Process and Strategic Planning		

5.4	Model Standard: Plan for Public Health Emergencies		

ESSENTIAL SERVICE 6: Enforce Laws and Regulations that Protect Health and Ensure Safety		
WEAKNESSES	OPPORTUNITIES FOR IMMEDIATE IMPROVEMENT / PARTNERSHIPS	PRIORITIES OR LONGER TERM IMPROVEMENT OPPORTUNITIES
Model Standard: Revi	ew and Evaluation of Laws, Re	gulations, and Ordinances
	WEAKNESSES	OPPORTUNITIES FOR WEAKNESSES IMMEDIATE IMPROVEMENT

6.2	Model Standard: Involvement in the Improvement of Laws, Regulations, and Ordinances

6.3	Model Standard: Enforcement of Laws, Regulations, and Ordinances		

ESSENTIAL SERVICE 7: Link People to Needed Personal Health Services and Assure the Provision of Health Care when Otherwise Unavailable			
STRENGTHS	WEAKNESSES	OPPORTUNITIES FOR IMMEDIATE IMPROVEMENT / PARTNERSHIPS	PRIORITIES OR LONGER TERM IMPROVEMENT OPPORTUNITIES
7.1	Model Standard: Iden	tification of Personal Health Ser	vice Needs of Populations

7.2	Model Standard: Assuring the Linkage of People to Personal Health Services		

ESSENTIAL SERVICE 8: Assure a Competent Public and Personal Health Care Workforce			
STRENGTHS	WEAKNESSES	OPPORTUNITIES FOR IMMEDIATE IMPROVEMENT / PARTNERSHIPS	PRIORITIES OR LONGER TERM IMPROVEMENT OPPORTUNITIES
8.1	Model Standard:	Workforce Assessment, Planni	ng, and Development

8.2	Model St	andard: Public Health Workfor	ce Standards

8.3	Model Standard: Life-Long Learning through Continuing Education, Training, a	and Mentoring

8.4	Model Star	idard: Public Health Leadershi	p Development

ESSENTIAL SERVICE 9: Evaluate Effectiveness, Accessibility, and Quality of Personal and Population-Based Health Services			
STRENGTHS	WEAKNESSES	OPPORTUNITIES FOR IMMEDIATE IMPROVEMENT / PARTNERSHIPS	PRIORITIES OR LONGER TERM IMPROVEMENT OPPORTUNITIES
9.1	Model Standard	d: Evaluation of Population-Bas	ed Health Services

9.2	Model Standard: Evaluation of Personal Health Services

9.3	Model Standard: Evaluation of the Local Public Health System

ESSENTIAL SERVICE 10: Research for New Insights and Innovative Solutions to Health Problems			
STRENGTHS	WEAKNESSES	OPPORTUNITIES FOR IMMEDIATE IMPROVEMENT / PARTNERSHIPS	PRIORITIES OR LONGER TERM IMPROVEMENT OPPORTUNITIES
10.1	N	lodel Standard: Fostering Innov	ation

10.2	Model Standard: Linkage with Institutions of Higher Learning and/or Research	

10.3	Model Standard: Capacity to Initiate or Participate in Research

APPENDIX C: Additional Resources

General

Association of State and Territorial Health Officers (ASTHO) http://www.astho.org/

CDC/Office of State, Tribal, Local, and Territorial Support (OSTLTS) http://www.cdc.gov/ostlts/programs/index.html

Guide to Clinical Preventive Services

http://www.ahrq.gov/clinic/pocketgd.htm

Guide to Community Preventive Services www.thecommunityguide.org

National Association of City and County Health Officers (NACCHO) http://www.naccho.org/topics/infrastructure/

National Association of Local Boards of Health (NALBOH) http://www.nalboh.org

Being an Effective Local Board of Health Member: Your Role in the Local Public Health System http://www.nalboh.org/pdffiles/LBOH%20Guide%20-%20Booklet%20Format%202008.pdf

Public Health 101 Curriculum for governing entities http://www.nalboh.org/pdffiles/Bd%20Gov%20pdfs/NALBOH_Public_Health101Curriculum.pdf

Accreditation

ASTHO's Accreditation and Performance Improvement resources http://astho.org/Programs/Accreditation-and-Performance/

NACCHO Accreditation Preparation and Quality Improvement http://www.naccho.org/topics/infrastructure/accreditation/index.cfm

Public Health Accreditation Board www.phaboard.org

Health Assessment and Planning (CHIP/ SHIP)

Healthy People 2010 Toolkit: Communicating Health Goals and Objectives <u>http://www.healthypeople.gov/2010/state/toolkit/12Marketing2002.pdf</u> Setting Health Priorities and Establishing Health Objectives <u>http://www.healthypeople.gov/2010/state/toolkit/09Priorities2002.pdf</u>

Healthy People 2020:

www.healthypeople.gov MAP-IT: A Guide To Using Healthy People 2020 in Your Community http://www.healthypeople.gov/2020/implementing/default.aspx

Mobilizing for Action through Planning and Partnership:

http://www.naccho.org/topics/infrastructure/mapp/

MAPP Clearinghouse <u>http://www.naccho.org/topics/infrastructure/mapp/framework/clearinghouse/</u> MAPP Framework <u>http://www.naccho.org/topics/infrastructure/mapp/framework/index.cfm</u>

National Public Health Performance Standards Program

http://www.cdc.gov/nphpsp/index.html

Performance Management /Quality Improvement

American Society for Quality; Evaluation and Decision Making Tools: Multi-voting http://asq.org/learn-about-quality/decision-making-tools/overview/overview.html

Improving Health in the Community: A Role for Performance Monitoring http://www.nap.edu/catalog/5298.html

National Network of Public Health Institutes Public Health Performance Improvement Toolkit http://nnphi.org/tools/public-health-performance-improvement-toolkit-2

Public Health Foundation – Performance Management and Quality Improvement http://www.phf.org/focusareas/Pages/default.aspx

Turning Point

http://www.turningpointprogram.org/toolkit/content/silostosystems.htm

US Department of Health and Human Services Public Health System, Finance, and Quality Program http://www.hhs.gov/ash/initiatives/quality/finance/forum.html

Evaluation

CDC Framework for Program Evaluation in Public Health http://www.cdc.gov/mmwr/preview/mmwrhtml/rr4811a1.htm

Guide to Developing an Outcome Logic Model and Measurement Plan (United Way) http://www.yourunitedway.org/media/Guide_for_Logic_Models_and_Measurements.pdf

National Resource for Evidence Based Programs and Practices www.nrepp.samhsa.gov_

W.K. Kellogg Foundation Evaluation Handbook

http://www.wkkf.org/knowledge-center/resources/2010/W-K-Kellogg-Foundation-Evaluation-Handbook.aspx

W.K. Kellogg Foundation Logic Model Development Guide

http://www.wkkf.org/knowledge-center/resources/2006/02/WK-Kellogg-Foundation-Logic-Model-Development-Guide.aspx